

Codix 522

## Frequency displays / tachometers

## LED frequency displays

### Measuring range 1/min or 1/sec HRA-measurement (DC)



The Codix 522 is a simple voltage powered frequency display / tachometer.

Display in 1/min or 1/sec, freely scalable, for fast and slow count pulses, with 6-digit LED display for NPN, PNP input signals, with fast HRA measurement system (High Rate Accuracy).





DIN front bezel











Frequency display/

Frequency display with HRA

#### **Powerful**

- · Very bright LED display, 8 mm high.
- Fast count input input frequency max. 60 kHz.
- Robust housing IP65 protected.
- · Very accurate precise frequency measurement principle (HRA - High Rate Accuracy System) Frequencies up to 38 Hz are calculated using time-interval (period duration) measurement. Frequencies > 38 Hz are calculated using a special time base (gate time) measurement. A very high accuracy of < 0.1 % is achieved, even with very short gate times. The resulting measurement is available after a max. of 50 ms.

### **User-friendly and universal**

- Large keys can also be operated when wearing gloves.
- · Simple uniform menu-driven programming and operation. Possible to enter the programming also during operation with a confirmation prompt.
- Individually programmable scaling multiplication and division factor (0.0001 to 99.9999), to display corresponding engineering units, e.g. frequency in Hz and speed in RPM.
- Programmable decimal point, can be set from 0.0 to 0.000 (this determines the resolution).
- · Programmable delay until 0 is displayed.
- Display in 1/min or 1/sec.
- As an alternative to the HTL inputs, devices with a 4 ... 30 V DC input level are available.
- · Optional output for zero-speed monitoring.

### Order code

6.522



Output

1 = optocoupler output  $2 = no output^{1)}$ 

Input switching level 0 = Standard (HTL) 1)

A = 4 ... 30 V DC level

### Delivery specification

- Pulse counter
- Mounting clip
- Front bezel for screw mounting (T008181) 56 x 40 mm [2.20 x 1.57"], panel cut-out 50 x 25 mm [1.97 x 0.98"]
- Front bezel for clip mounting (T008180) 53 x 28 mm [2.09 x 1.10"], panel cut-out 50 x 25 mm [1.97 x 0.98"]
- Gasket
- Instruction manual, multilingual



# Frequency displays / tachometers

# LED frequency displays Measuring range 1/min or 1/sec HRA-measurement (DC) Codix 522

Accessories	Dimensions in mm [inch]	Order no.
Adapter front bezel, 72 x 36 [2.83 x 1.42]	for cut-out $68 \times 33$ [2.68 $\times$ 1.30] to cut-out $45 \times 22.2$ [1.77 $\times$ 0.87], for counters $48 \times 24$ [1.89 $\times$ 0.94], as set black and silver anodised	162704 Set
Adapter front bezel, 48 x 48 [1.89 x 1.89]	for cut-out 45 x 45 [1.77 x 1.77] to cut-out 45 x 22.2 [1.77 x 0.87], with clip mounting for counters 48 x 24 [1.89 x 0.94] black	T008883
Adapter front bezel, 60 x 50 [2.36 x 1.97]	for cut-out 54 x 29 [2.13 x 1.14] to cut-out 45 x 22.2 [1.77 x 0.87], with screw mounting and gasket for counters 48 x 24 [1.89 x 0.94] black	N003001
Transparent cover, lockable, IP65	for cut-out 54 x 29 [2.13 x 1.14], for screw mounting to front bezel F1B or adapter front bezel N003001, for counters with cut-out 50 x 25 [1.97 x 0.98] or 45 x 22.2 [1.77 x 0.87]	N003002
Sealing cover type K1, IP65	suitable for front bezel 60 x 50 [2.36 x 1.97], for screw mounting of electromech. counters and via adapter front bezel N003001 for counters 48 x 24 [1.89 x 0.94]	G008301
Mounting frame with cut-out 50 x 25 [2.36 x 1.97] via separate adapter also for 45 x 22.2 [1.77 x 0.87]	for snap-on mounting on 35 [1.38] top-hat DIN rail, for counters $53 \times 28$ [2.09 $\times$ 1.10] and via separate adapter (T008180) for counters $48 \times 24$ [1.89 $\times$ 0.94] chromated	G300004

Suitable gaskets, other accessories and installation examples for optional accessories can be found in chapter accessories or in the accessories section under: www.kuebler.com/accessories.

### Technical data

General technical data		
Display		6 digits, red 7 segment LED display; 8 mm [0.32"] high
Data backup		EEPROM
Operating temperature	10 26 V DC > 26 30 V DC	-20°C +65°C [-4°F +149°F] -20°C +55°C [-4°F +131°F] (non-condensing)
Storage temperature		-25°C +70°C [-13°F +158°F]

Electrical characteristics	
Power supply	1030 V DC, with integrated reverse polarity protection
Current consumption	max. 50 mA
EMC standards	EN 55011 class B, EN 61000-6-2, EN 61000-6-3 EN 61326-1
UL approval	file E128604

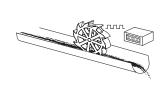
Mechanical characteristics	
Housing	front panel mount 8 x 24 mm [1.89 x 0.94"] acc. to DIN 43700; RAL 7021, dark grey
Protection	IP65 (front side)
Weight	approx. 50 g [1.76 oz]
Vibration resistance acc. to EN 60068-2-6	10 55 Hz / 1 mm [0.04"] / 30 min
Shock resistance acc. to EN 60068-2-27	100 G: 2 ms 10 G: 6 ms

Inputs		
Polarity of inputs		programmable,
		NPN or PNP
Input resistance		approx. $5  \mathrm{k}\Omega$
Counting frequency		max. 60 kHz,
		can be damped to 30 Hz
Measurement principle / Accuracy		Gate and/or time interval
		(period duration) measure ment,
		with high accuracy <0.1 % (HRA)
Input switching level (HTL)	LOW	0 0.2 x U <sub>B</sub> [V DC]
	HIGH	0.6 x U <sub>B</sub> 30 V DC
Input switching level at 4 30 V DC		
	LOW	0 2 V DC
	HIGH	4 30 V DC

Outputs (optional)	
Optocoupler output	max. 30 V DC, 10 mA

# Applications for speed and frequency displays

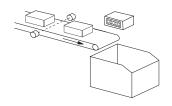
- Rotary speed applications, e.g. OEM equipment or retrofitting to drilling machines
- OEM equipment for flow rate measuring, e.g. current flow rate; production data such as volume/time
- Speed applications on motors, turbines, machines; feed-rate measurement
- Recording of production rates
- · Frequency measurement



Mass flow rate



Drilling machine head, rotary speed



Production rate



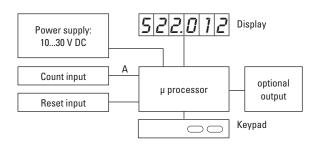
# Frequency displays / tachometers

## LED frequency displays

## Measuring range 1/min or 1/sec HRA-measurement (DC)

### Codix 522

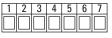
### **Block diagram**



### **Terminal assignment**



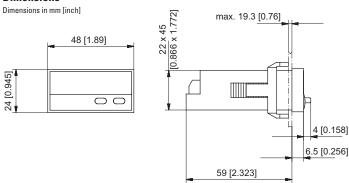
PIN	without optocoupler
1	10 30 V DC
2	0 V GND
3	INP
4	_
5	_

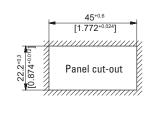


PIN	with optocoupler (NPN)
1	10 30 V DC
2	0 V GND
3	INP
4	-
5	-
6	Emitter
7	Collector

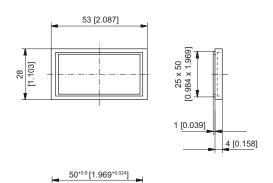
### **Dimensions**

25<sup>+0.5</sup> [0.984<sup>+0.02</sup>]

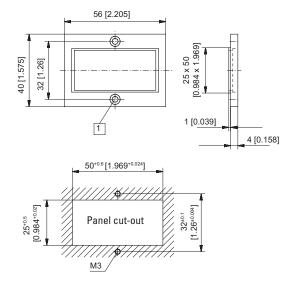




### Front bezel for clip mounting (included in delivery)



### Front bezel for screw mounting (included in delivery)



1 Countersinking Af3, DIN 74