

Frequency displays / tachometers

LED frequency displays

Measuring range 1/min or 1/sec HRA-measurement (AC+DC)

Codix 542



The Codix 542 is a voltage powered frequency display / tachometer, with 6-digit LED display for NPN, PNP input signals.

The display in 1/min or 1/sec is freely scalable for fast and slow count pulses – with fast HRA measurement system (High Rate Accuracy).



















Power supply

Temperature

terminal

Operation with gloves

Frequency display/ Frequency display Tachomete

Powerful

- · Very bright LED display, 14 mm high.
- Fast count input input frequency max. 60 kHz.
- Robust housing IP65 protected.
- Very accurate precise frequency measurement principle (HRA - High Rate Accuracy System) Frequencies up to 38 Hz are calculated using time-interval (period duration) measurement. Frequencies > 38 Hz are calculated using a special time base (gate time) measurement. A very high accuracy of < 0.1 % is achieved, even with very short gate times. The resulting measurement is available after a max. of 50 ms.

User-friendly and universal

- Large keys can also be operated when wearing gloves.
- Simple uniform menu-driven programming and operation. Possible to enter the programming also during operation with a confirmation prompt.
- Programmable decimal point, can be set from 0.0 to 0.000 (this determines the resolution).
- As an alternative to the HTL inputs, devices with a 4 ... 30 V DC input level are available.
- Individually programmable scaling multiplication and division factor (0.0001 to 99.9999), to display corresponding engineering units, e.g. frequency in Hz and speed in RPM.
- Programmable delay until 0 is displayed.
- Display in 1/min or 1/sec.
- AC or DC power supply with sensor power supply.
- · Optional output for zero-speed monitoring.

Order code

6.542



1 = Optocoupler output $2 = No output^{1)}$

b Power supply

 $0 = 100 \dots 240 \text{ V AC}, \pm 10 \%^{-1}$

 $3 = 10 \dots 30 \text{ V DC}^{-1}$

© Input switching level

0 = Standard level (HTL) 1)

A = 4 ... 30 V DC level

Delivery specification

- Digital display
- Mounting clip
- Gasket
- Instruction manual, multilingual



Frequency displays / tachometers

LED frequency displays Measuring range 1/min or 1/sec HRA-measurement (AC+DC) Codix 542

Accessories	Dimensions in mm [inch]	Order no.
Mounting frame with cut-out 92 x 45 [3.62 x 1.77]	for snap-on mounting on 35 [1.38] top-hat DIN rail, for counters 96 x 48 [3.74 x 1.89] grey	G300005

Suitable gaskets as well as further accessories can be found in the accessories section or in the accessories area of our website at: www.kuebler.com/accessories.

Technical data

General technical data	
Display	6 digit, red 7 segment LED display; 14 mm [0.55"] high
Data backup	EEPROM
Operating temperature	-20°C +65°C [-4°F +149°F] (non-condensing)
Storage temperature	-20°C +70°C [-4°F +158°F]
Altitude	up to 2000 m [6562']

Electrical characteristics		
Power supply		10 30 V DC, with reverse polarity protection 100 240 V AC, ±10 %
Current consumption		max. 50 mA, 6 VA
EMC standards		EN 55011 class B, EN 61000-6-2, EN 61000-6-3
Device safety	designed to protection class application area	EN 61010 part 1 2 pollution level 2
UL approval		file E128604

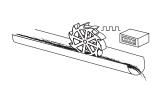
Mechanical characteristics		
Housing	front panel mount 96 x 48 mm [3.74 x 1.89"] acc. to DIN 43700; RAL 7021, dark grey	
Protection	IP65 (front side)	
Weight	approx. 150 g [5.29 oz]	

Inputs		
Polarity of inputs		programmable, NPN or PNP for all inputs
Input resistance		approx. $5 \text{k}\Omega$
Counting frequency 1)		max. 60 kHz, can be damped to 30 Hz
Measurement principle / Accu	ıracy	Gate and/or time interval (period duration) measurement, with high accuracy < 0.1 % (HRA)
Input switching level standard	l version (F	ITL)
DC power supply	LOW	0 0.2 x U _B [V DC]
	HIGH	0.6 x U _B 30 V DC
AC power supply	LOW	0 4 V DC
	HIGH	12 30 V DC
Input switching level at 4 30	V DC	
	LOW	0 2 V DC
	HIGH	4 30 V DC

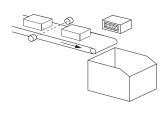
Outputs		
Sensors power supply (AC version)	24 V DC ±15 %/100 mA	
Output power optocoupler	max. 30 V DC, 10 mA	

Applications for speed and frequency displays

- Rotary speed applications, e.g. OEM equipment or retrofitting to drilling machines
- OEM equipment for flow rate measuring, e.g. current flow rate; production data such as volume/time
- Speed applications on motors, turbines, machines; feed-rate measurement
- Recording of production rates
- · Frequency measurement







Mass flow rate

Drilling machine head, rotary speed

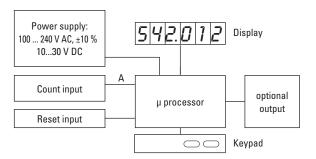
Production rate



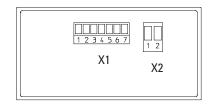
Frequency displays / tachometers

LED frequency displays Measuring range 1/min or 1/sec HRA-measurement (AC+DC) Codix 542

Block diagram



Terminal assignment



Connection X1

67.1 [2.642]

PIN	AC version	DC version
1	Optocoupler-output	Collector
2	Optocoupler-output	Emitter
3	n.c.	
4	n.c.	
5	INP A	
6	GND out	n.c.
7	+24 V out	n.c.

Connection X2

PIN	AC version	DC version
1	100 240 V AC, ±10 %	OVDC (GND)
2	100 240 V AC, ±10 %	1030 V DC

Dimensions

