

0

5 x 3.2mm Low Power Consumption Clock Oscillator

FEATURES

- Micro-miniature 5.0mm x 3.2mm package, small footprint
- Frequency Range 2.5MHz to 125MHz
- Tristate function standard
- Supply voltage range 2.5V, 3.3 or 5.0Volts

DESCRIPTION

The XO53 microminiature oscillators have a small footprint but a full specification. The oscillator is available with supply voltage at 2.5 3.3 Volts or 5.0 Volts.

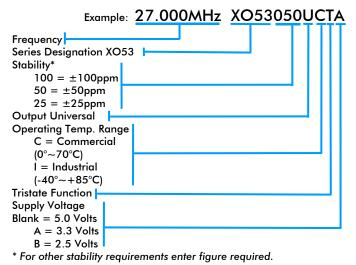
SPECIFICATION

Frequency Range:	2.50MHz to 125.0MHz			
Supply Voltage:	2.5 Volts, 3.3 Volts or 5.0 Volts			
Output Logic:	LSTTL/CMO	LSTTL/CMOS		
Frequency Stability				
over Temperature Range				
0° to +50°C:	from ±10ppm			
0° to +70°C:	from ±15ppm			
-55° to +125°C:	from ±25			
Rise/Fall Time:	2ns typical (10% to 90%Vdd)			
	(frequency dependant)			
Output Voltage:	2.5V	3.3V	5.0V	
HIGH '1':	2.4V min	2.97V min.	4.5V min	
LOW '0':	0.2V min	0.33V max.	0.5V max.	
Output Load				
CMOS:	15pF			
TTL:	10 LSTTL loads			
Duty Cycle:	50%±10% (50%±5% available)			
Supply Current:	See table			
Startup Time				
2.5MHz to 32MHz:	5ms max.			
32+MHz to 125MHz:	10ms max.			
Ageing:	±5ppm max. per year			
Phase Jitter RMS:	10ps typical			
Enable Time:	100ms max.			
Disable Time:	100ns max.			
Tristate Function (Pad 1):				

Output (Pad 3) is active if Pad 1 is not connected or a voltage of 2.2V or greater is applied to Pad 1. Output is high impedance when a voltage of 0.8V or lower is applied to Pad 1.

Note: Parameters are measured at ambient temperature of 25°C, supply voltage as stated and a load of 15pF

PART NUMBERING

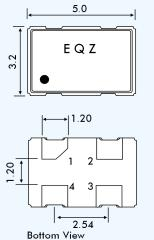


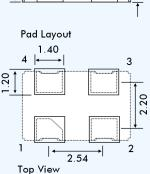




0.75

OUTLINE & DIMENSIONS





Pad Connections 1 Enable/disable 2 Ground 3 Output

4 Supply Voltage

CURRENT CONSUMPTION

Frequency Range	Supply Voltage (±10%)		
	+2.5V	+3.3V	+5.0V
2.5 ~ 32MHz 32+~40MHz	6mA 12mA	8mA 15mA	15mA 25mA
40+~125MHz	30mA	35mA	40mA

SOLDER TEMPERATURE PROFILE

