P/N: L-7113GT

**GREEN** 

PAGE: 1 OF 3

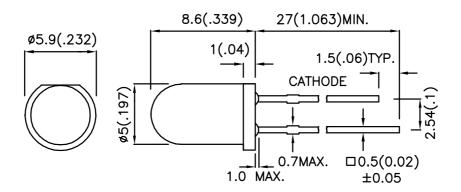
#### **Features**

- •LOW POWER CONSUMPTION.
- ●POPULAR T-1 3/4 DIAMETER PACKAGE.
- •GENERAL PURPOSE LEADS.
- •RELIABLE AND RUGGED.
- •LONG LIFE SOLID STATE RELIABILITY.
- •AVAILABLE ON TAPE AND REEL.
- RoHS COMPLIANT.

### Description

The Green source color devices are made with Gallium Phosphide Green Light Emitting Diode.

# **Package Dimensions**



- 1. All dimensions are in millimeters (inches).
- 2. Tolerance is  $\pm 0.25 (0.01")$  unless otherwise noted.
- Lead spacing is measured where the leads emerge from the package.
   Specifications are subject to change without notice.

SPEC NO: DSAB7799 **REV NO: V.7** DATE: NOV/15/2005 APPROVED: J. Lu **CHECKED: Allen Liu** DRAWN: Z.K.ZHANG

# Kingbright

# **Selection Guide**

| Part No. | Dice        | Lens Type         | Iv (mcd)<br>@ 10 mA |      | Viewing<br>Angle |
|----------|-------------|-------------------|---------------------|------|------------------|
|          |             |                   | Min.                | Тур. | 201/2            |
| L-7113GT | GREEN (GaP) | GREEN TRANSPARENT | 18                  | 60   | 20°              |

#### Note:

# Electrical / Optical Characteristics at Ta=25°C

| Symbol | Parameter                | Device | Тур. | Max. | Units | Test Conditions |
|--------|--------------------------|--------|------|------|-------|-----------------|
| λpeak  | Peak Wavelength          | Green  | 565  |      | nm    | IF=20mA         |
| λD     | Dominant Wavelength      | Green  | 568  |      | nm    | IF=20mA         |
| Δλ1/2  | Spectral Line Half-width | Green  | 30   |      | nm    | IF=20mA         |
| С      | Capacitance              | Green  | 15   |      | pF    | VF=0V;f=1MHz    |
| VF     | Forward Voltage          | Green  | 2.2  | 2.5  | V     | IF=20mA         |
| lR     | Reverse Current          | Green  |      | 10   | uA    | VR = 5V         |

# Absolute Maximum Ratings at Ta=25°C

| Parameter                       | Green               | Units |  |  |
|---------------------------------|---------------------|-------|--|--|
| Power dissipation               | 105                 | mW    |  |  |
| DC Forward Current              | 25                  | mA    |  |  |
| Peak Forward Current [1]        | 140                 | mA    |  |  |
| Reverse Voltage                 | 5                   | V     |  |  |
| Operating / Storage Temperature | -40°C To +85°C      |       |  |  |
| Lead Solder Temperature [2]     | 260°C For 3 Seconds |       |  |  |
| Lead Solder Temperature [3]     | 260°C For 5 Seconds |       |  |  |

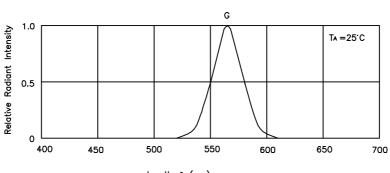
# Notes:

- 1. 1/10 Duty Cycle, 0.1ms Pulse Width.
- 2. 2mm below package base.
- 3. 5mm below package base.

SPEC NO: DSAB7799 REV NO: V.7 DATE: NOV/15/2005 PAGE: 2 OF 3
APPROVED: J. Lu CHECKED: Allen Liu DRAWN: Z.K.ZHANG

 $<sup>1. \, \</sup>theta 1/2$  is the angle from optical centerline where the luminous intensity is 1/2 the optical centerline value.

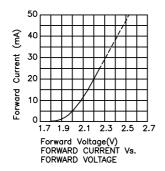
# Kingbright

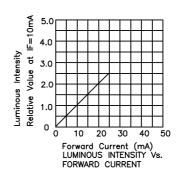


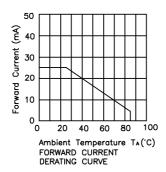
wavelength へ (nm) RELATIVE INTENSITY Vs. WAVELENGTH

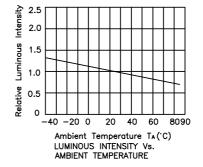
Green

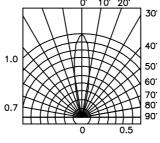
### L-7113GT











#### SPATIAL DISTRIBUTION

#### Remarks:

If special sorting is required (e.g. binning based on forward voltage, Luminous intensity/ luminous flux, or wavelength), the typical accuracy of the sorting process is as follows:

- 1. Wavelength: +/-1nm
- 2. Luminous intensity/ luminous flux: +/-15%
- 3. Forward Voltage: +/-0.1V

Note: Accuracy may depend on the sorting parameters.

SPEC NO: DSAB7799 REV NO: V.7 DATE: NOV/15/2005 PAGE: 3 OF 3
APPROVED: J. Lu CHECKED: Allen Liu DRAWN: Z.K.ZHANG