

## T-1 3/4 (5mm) SOLID STATE LAMP

Part Number: L-53EC

HIGH EFFICIENCY RED

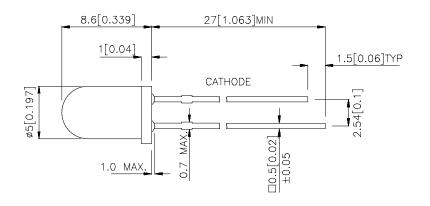
### **Features**

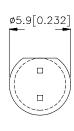
- •LOW POWER CONSUMPTION.
- ●POPULAR T-1 3/4 DIAMETER PACKAGE.
- •GENERAL PURPOSE LEADS.
- •RELIABLE AND RUGGED.
- ●LONG LIFE SOLID STATE RELIABILITY.
- •AVAILABLE ON TAPE AND REEL.
- ●RoHS COMPLIANT.

## **Description**

The High Efficiency Red source color devices are made with Gallium Arsenide Phosphide on Gallium Phosphide Orange Light Emitting Diode.

## **Package Dimensions**





### Notes:

- 1. All dimensions are in millimeters (inches).
- 2. Tolerance is  $\pm 0.25 (0.01")$  unless otherwise noted.
- 3. Lead spacing is measured where the leads emerge from the package.
- 4. Specifications are subject to change without notice.





SPEC NO: DSAA4186 REV NO: V.8 DATE: APR/07/2007 PAGE: 1 OF 4
APPROVED: WYNEC CHECKED: Allen Liu DRAWN: S.J.LIU

# Kingbright

## **Selection Guide**

Part No.	Dice	lv (mcd) [2] Dice Lens Type @ 10mA			Viewing Angle [1]
			Min.	Тур.	2 θ 1/2
L-53EC	HIGH EFFICIENCY RED(GaAsP/GaP)	WATER CLEAR	28	80	30°

- 1. 01/2 is the angle from optical centerline where the luminous intensity is 1/2 the optical centerline value. 2.Luminous Intensity / Luminous Flux: +/-15%.

## Electrical / Optical Characteristics at TA=25°C

Symbol	Parameter	Device	Тур.	Max.	Units	Test Conditions
λpeak	Peak Wavelength	High Efficiency Red	627		nm	IF=20mA
λD [1]	Dominant Wavelength	High Efficiency Red	625		nm	IF=20mA
Δλ1/2	Spectral Line Half-width	High Efficiency Red	45		nm	IF=20mA
С	Capacitance	High Efficiency Red	15		pF	VF=0V;f=1MHz
VF [2]	Forward Voltage	High Efficiency Red	2.0	2.5	V	IF=20mA
lR	Reverse Current	High Efficiency Red		10	uA	VR = 5V

- Notes: 1. Wavelength: +/-1nm 2. Forward Voltage: +/-0.1V.

## Absolute Maximum Ratings at Ta=25°C

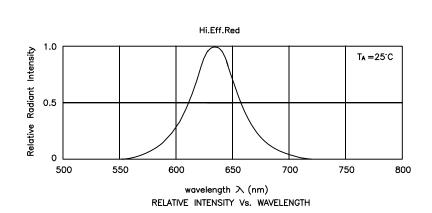
Parameter	High Efficiency Red	Units		
Power dissipation	75	mW		
DC Forward Current	30	mA		
Peak Forward Current [1]	160	mA		
Reverse Voltage	5	V		
Operating/Storage Temperature	-40°C To +85°C	•		
Lead Solder Temperature [2]	[2] 260°C For 3 Seconds			
Lead Solder Temperature [3]	ad Solder Temperature [3] 260°C For 5 Seconds			

### Notes:

- 1. 1/10 Duty Cycle, 0.1ms Pulse Width.
- 2. 2mm below package base.
- 3. 5mm below package base.

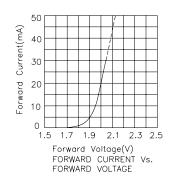
DATE: APR/07/2007 SPEC NO: DSAA4186 **REV NO: V.8** PAGE: 2 OF 4 APPROVED: WYNEC **CHECKED: Allen Liu DRAWN: S.J.LIU** 

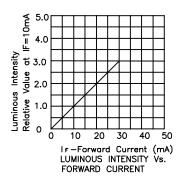
# Kingbright

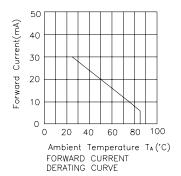


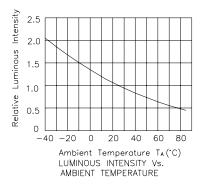
**High Efficiency Red** 

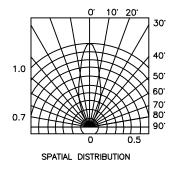
**L-53EC** 







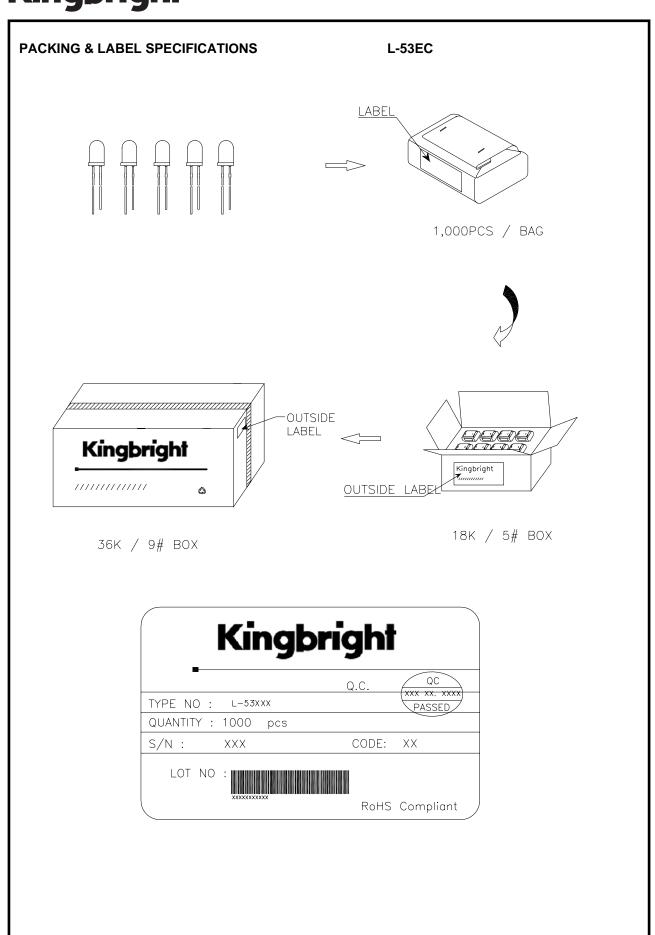




SPEC NO: DSAA4186 **REV NO: V.8** DATE: APR/07/2007 PAGE: 3 OF 4 **CHECKED: Allen Liu DRAWN: S.J.LIU** 

APPROVED: WYNEC

# Kingbright



SPEC NO: DSAA4186 REV NO: V.8 DATE: APR/07/2007 PAGE: 4 OF 4
APPROVED: WYNEC CHECKED: Allen Liu DRAWN: S.J.LIU