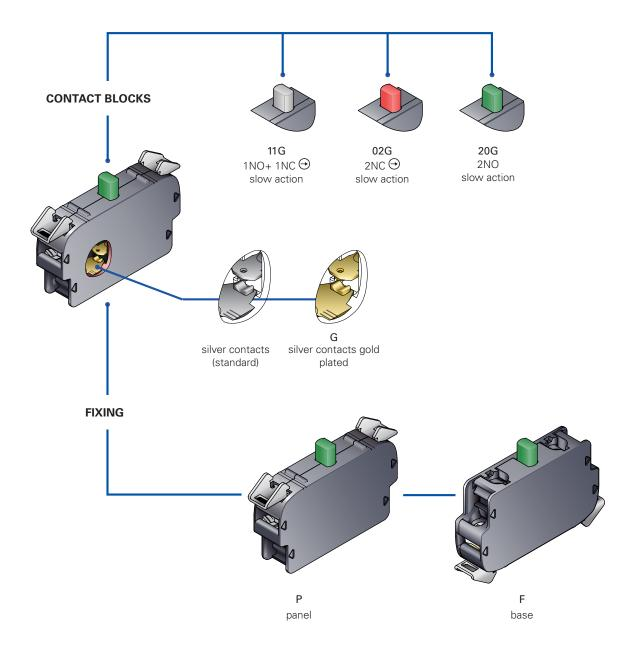
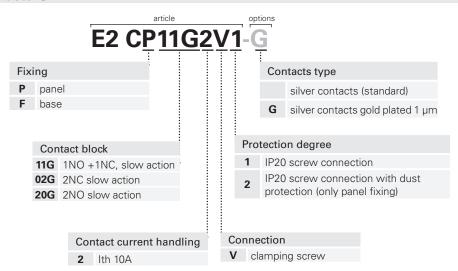
# Selection diagram



### Contact block code structure



# Double contact blocks



#### Main features

- High reliability contact blocks with quadruple contact points self-cleaning contacts
- Gold plated contacts version
- Positive opening NC contacts according to IEC 6097-5-1

#### Markings and quality marks:





Approval GOST: POCC IT.AB24.B04512

#### **Technical data**

#### General data

Protection degree:

Ambient temperature:

Mechanical endurance:

Max operating frequency:

Utilization requirements:

IP20 on the terminals according to IEC 60529

-40°C +80°C

20 million operations cycles

3600 operations cycles/hour

see page 78

#### Contact block

Contacts commutation force:

2NO: 1,7 N
2NC: 2 N
1NO+1NC: 2,7 N (NO), 2,2 N (NC)

Actuating force at end travel:

2NO: 3,8 N,
2NC: 3,8 N
1NO+1NC: 4,5 N

Positive opening force:

17 N

Activating speed: min 1 mm/s max 0,5 m/s

Contacts material: silver contacts (standard)

Contacts for weak current in silver, 1µm thick gold-plating (on request) "V shape" self-cleaning contacts with

max 2 x 1,5 mm<sup>2</sup> (2 x AWG 16)

Contacts form:

"V shape" self-cleaning contacts quadruple contact points

Conductors cross section:

min 1 x 0,34 mm² (1 x AWG 22)

Screw terminal driving torque: 0,6 ... 0,8 Nm

#### In conformity with standards:

IEC 60947-1, IEC 60947-5-1, IEC 60204-1, EN 60947-1, EN 60947-5-1, EN 60204-1, UL 508, CSA 22-2 N°14.

### ⚠ Installation for safety applications:

Use only switches marked with the symbol ⊕. The safety circuit must always be connected with the **NC contacts** (normally closed contacts: 1-2) as stated in the standard EN 60947-5-1, encl. K, par. 2.

#### In conformity with requirements requested by:

Low Voltage Directive 2006/95/EC, Machinery Directive 2006/42/EC and Electromagnetic Compatibility 2004/108/EC.

Positive contact opening in conformity with standards:

IEC 60947-5-1, EN 60947-5-1, VDE 0660-206.

#### **Electrical data**

Thermal current (lth):
Rated insulation voltage (Ui):
Protection against short circuits:
Rated impulse withstand voltage (U<sub>imp</sub>):
Pollution degree:

10 A 250 Vac/dc fuse 10 A 500 V type gG/gL 4 kV 3

### Utilization categories

Alternate current: AC15 (50÷60 Hz) Ue (V) 24 48 120 250 le (A) 6 6 6 6 Direct current: DC13 Ue (V) 24 48 125 250 le (A) 2.5 0,6 0,3 1,3

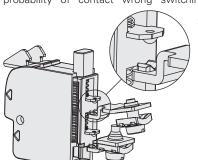
#### **General characteristics**

#### Positive opening

All NC contacts are suitable for safety applications. NC contacts have positive opening according to IEC 60947-5-1.

### High reliability self-cleaning contacts

"V shape" self-cleaning contacts with quadruple contact points. This shape, thanks to its quadruple support, allows to reduce the probability of contact wrong switching. Furthermore it highly improves



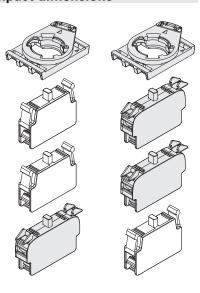
the contacts reliability in case of dust.

### Modularity and compact dimensions

The EROUND double contact blocks are distinguished by their more compact dimensions as compared to the other double contact blocks found on the market.

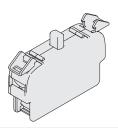
Thanks to their compact dimensions, these versions can also be mounted on the bottom of boxes.

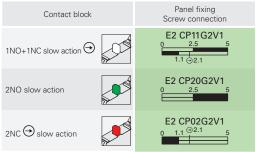
However, these double contact blocks have the same vertical overall dimensions of the EROUND single contact blocks: this ensures that single and double contact blocks can be piled up together on several levels, and can be interchanged during the installation stage.

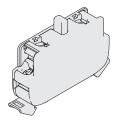


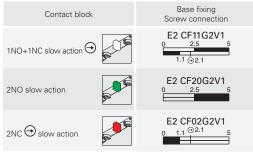
### Contact block selection table

#### 5 pcs packs

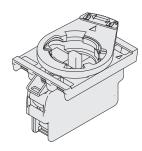




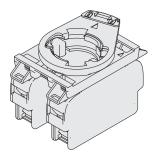




### Complete units with contact block and fixing adapter



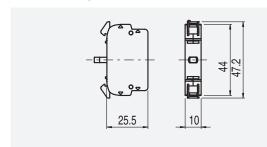
Contacts			Panel fixing
pos 2	pos 3	pos 1	Screw connection
-	1NO+ 1NC →	-	<b>E2 AC-XXBC0135</b> E2 1BAC11 + E2 CP11G2V1
	2NO		<b>E2 AC-XXBC0136</b> E2 1BAC11 + E2 CP20G2V1
-	2NC	-	<b>E2 AC-XXBC0137</b> E2 1BAC11 + E2 CP02G2V1



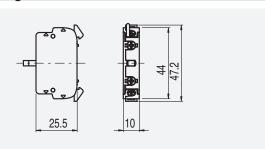
	Contacts		Panel fixing
pos 2	pos 3	pos 1	Screw connection
1NO+ 1NC →	-	1NO+ 1NC →	E2 AC-XXBC0138 E2 1BAC11 + E2 CP11G2V1+ E2 CP11G2V1

### **Dimensions**

### Panel fixing contact block E2 CP •• G •••



## Base fixing contact block E2 CF••G•••



<b>Dust protection</b> 50 pcs packs						
_	Article	Description				
	VE PR3A70	Transparent dust protection for contact block E2 series. Applicable to all contacts fixed on panels.				

Items with code on the **green** background are available in stock