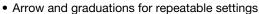


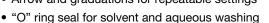
## Vishay Spectrol



The Model 63 cermet trimmer is available in several pin configurations for top or side adjustment and with a choice of Knob styles for finger setting. Quick adjustment is achieved with multi-finger wiper and the standard resistance range is between 100  $\Omega$  and 2 M $\Omega$  with a tolerance of  $\pm$  10 %.

#### **FEATURES**



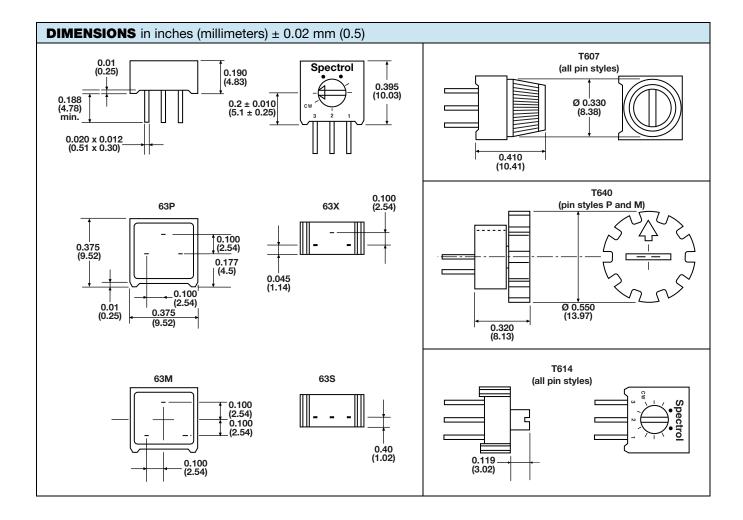




COMPLIANT

Rigid board mounting achieved with pins secured in housing

- Multi-finger wiper for better contact resistance
- · Solid end stop
- Tests according to CECC 41000 or IEC 60393-1
- Compliant to RoHS Directive 2002/95/EC





# Vishay Spectrol

ELECTRICAL SPECIFICATIONS					
Effective travel	270° nominal				
Resistance range	100 $\Omega$ to 2 M $\Omega$				
Resistance tolerance	± 10 %				
End resistance	2 Ω or 1 % whichever is greater				
Temperature coefficient of resistance (typical)	± 100 ppm/°C				
Power rating	0.5 W at + 70 °C derated linearly to 0 W at 125 °C maximum voltage not to exceed 250 V				
Circuit diagram	$ \overset{a}{\underset{(1)}{\bigcirc}} - \bigvee \bigvee \bigvee \overset{c}{\underset{(2)}{\bigcirc}} \overset{c}{\underset{(3)}{\bigcirc}} $				
Dielectric withstand voltage	1000 V <sub>AC</sub> at sea level; 250 V <sub>AC</sub> at 80 000 ft (24 000 m)				
Insulation resistance (500 V <sub>DC</sub> )	1000 MΩ minimum				
Contact resistance variation	1 % or 1 $\Omega$ , whichever is greater				

MECHANICAL SPECIFICATIONS					
Mechanical travel	300° ± 50				
Starting torque	35 mNm max.				
<b>Veight</b> 0.03 oz. (0.85 g) max.					
Resistance element	Cermet				
2 terminal adjustability	± 0.15 % of RT				
3 terminal adjustability	± 0.05 % of applied voltage				
Terminals	Pure Sn (code e3)				

ENVIRONMENTAL SPECIFICATIONS					
Temperature range	- 55 °C to + 125 °C				
Climatic category	55/125/21				
Sealing	Fully sealed - IP67				

PERFORMANCES									
TESTS	CONDITIONS	MAX. (R)	CHANGE PER CECC		PER IEC	PER MIL			
			V <sub>AB</sub> /V <sub>AC</sub>	41100	PER IEC	PEN WILL			
Vibration	98 m/s <sup>2</sup> , 10 Hz to 500 Hz	1 %	2 %	(PARA 2.3.2)	Test FC (IEC 6-2-6)	Method 204			
Electrical endurance	1000 h	3 %	-	(PARA 2.5.16)	=	No equiv.			
Soldering	-	-	-	(PARA 2.3.7)	Test TB (IEC 68-2-20)	Method 208			
Resistance to heat	-	1 %	-	(PARA 2.3.7)	Test B (IEC 68-2-20A)	Method 210			
Damp heat steady state	21 days	3 %	-	(PARA 2.1)	Test C (IEC 68-2-3)	Method 103			
Mechanical life	200 cycles	3 %	-	-	Method 2	-			
Terminal strength	2.2 lbs. (1 kg)	min.	-	-	-	-			

### **MARKING**

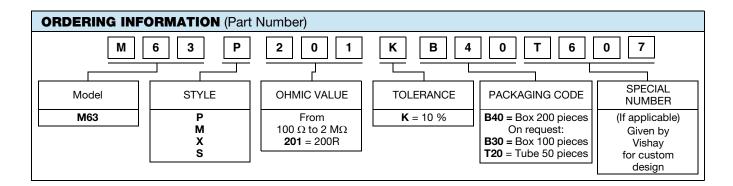
- Vishay trademark
- Model
- Resistance value
- Tolerance
- Date code
- Terminal identification




## Vishay Spectrol

#### **PACKAGING**

- In box of 200 pieces code B40 (BO200)
- On request : In box of 100 pieces code B30 (BO100) In tube of 50 pieces code T20 (TU50)







### **Legal Disclaimer Notice**

Vishay

### **Disclaimer**

ALL PRODUCT, PRODUCT SPECIFICATIONS AND DATA ARE SUBJECT TO CHANGE WITHOUT NOTICE TO IMPROVE RELIABILITY, FUNCTION OR DESIGN OR OTHERWISE.

Vishay Intertechnology, Inc., its affiliates, agents, and employees, and all persons acting on its or their behalf (collectively, "Vishay"), disclaim any and all liability for any errors, inaccuracies or incompleteness contained in any datasheet or in any other disclosure relating to any product.

Vishay makes no warranty, representation or guarantee regarding the suitability of the products for any particular purpose or the continuing production of any product. To the maximum extent permitted by applicable law, Vishay disclaims (i) any and all liability arising out of the application or use of any product, (ii) any and all liability, including without limitation special, consequential or incidental damages, and (iii) any and all implied warranties, including warranties of fitness for particular purpose, non-infringement and merchantability.

Statements regarding the suitability of products for certain types of applications are based on Vishay's knowledge of typical requirements that are often placed on Vishay products in generic applications. Such statements are not binding statements about the suitability of products for a particular application. It is the customer's responsibility to validate that a particular product with the properties described in the product specification is suitable for use in a particular application. Parameters provided in datasheets and/or specifications may vary in different applications and performance may vary over time. All operating parameters, including typical parameters, must be validated for each customer application by the customer's technical experts. Product specifications do not expand or otherwise modify Vishay's terms and conditions of purchase, including but not limited to the warranty expressed therein.

Except as expressly indicated in writing, Vishay products are not designed for use in medical, life-saving, or life-sustaining applications or for any other application in which the failure of the Vishay product could result in personal injury or death. Customers using or selling Vishay products not expressly indicated for use in such applications do so at their own risk and agree to fully indemnify and hold Vishay and its distributors harmless from and against any and all claims, liabilities, expenses and damages arising or resulting in connection with such use or sale, including attorneys fees, even if such claim alleges that Vishay or its distributor was negligent regarding the design or manufacture of the part. Please contact authorized Vishay personnel to obtain written terms and conditions regarding products designed for such applications.

No license, express or implied, by estoppel or otherwise, to any intellectual property rights is granted by this document or by any conduct of Vishay. Product names and markings noted herein may be trademarks of their respective owners.

## **Material Category Policy**

Vishay Intertechnology, Inc. hereby certifies that all its products that are identified as RoHS-Compliant fulfill the definitions and restrictions defined under Directive 2011/65/EU of The European Parliament and of the Council of June 8, 2011 on the restriction of the use of certain hazardous substances in electrical and electronic equipment (EEE) - recast, unless otherwise specified as non-compliant.

Please note that some Vishay documentation may still make reference to RoHS Directive 2002/95/EC. We confirm that all the products identified as being compliant to Directive 2002/95/EC conform to Directive 2011/65/EU.