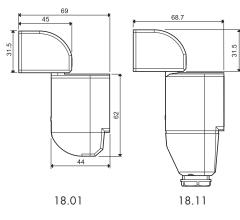


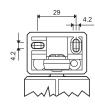


Features

Movement detector for internal or external installations - wall mounting

- Small size
- Adjustable ambient light intervention threshold
- Adjustable Light On Time
- Universal mounting position permits the selection of any area for survey
- Wide angle of survey





18.01 18.11

18.01

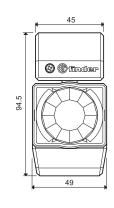


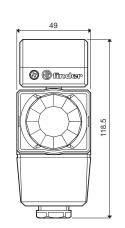
- 1 NO (SPST-NO) 10 A
- Internal installations
- Particularly suited for wall mounting

18.11



- 1 NO (SPST-NO) 10 A
 External installations
- Particularly suited for wall mounting





Contact specification					
Number of contacts	1 NO (SPST-NO)		1 NO (SPST-NO)		
Rated current/Maximum p	peak current A	10/20 (100 A - 5 ms)		10/20 (100 A - 5 ms)	
Rated voltage/Maximum sv	230,	/230	230/230		
Rated load AC1	VA	2,300		2,300	
Rated load AC15	(120/230 V) VA	250	450	250	450
Nominal lamp rating:incande	escent (120/230 V) W	500	1,000	500	1,000
compensated fluorescent (120/230 V) W		200	350	200	350
uncompensated fluoresc	ent (120/230 V) W	250	500	250	500
halogen (120/230 V) W		500	1,000	500	1,000

hal	500	1,000	500	1,000		
Standard contact materi	AgSnO ₂		AgSnO ₂			
Coil specification	Coil specification					
Nominal voltage	V AC (50/60 Hz)	120230		120230		
	DC	_	-	-	_	
Rated power AC/DC	Rated power AC/DC VA (50 Hz)/W		2.5/—		2.5/—	
Operating range	Operating range V AC (50/60 Hz)		96253		96253	
	DC	_	-	-	_	
Technical data						
Electrical life at rated lo	100	· 10³	100 · 10³			
Ambient light intervention	5	350	5350			
Light on time after last d	10 s	12 min	10 s	12 min		
Angle of survey		11	110°		10°	
Depth of field	m	1	0	1	0	
Ambient temperature ra	nge °C	-10.	+50	-30.	+50	
Protection category	IP .	40	IP 54			

(E @ ®

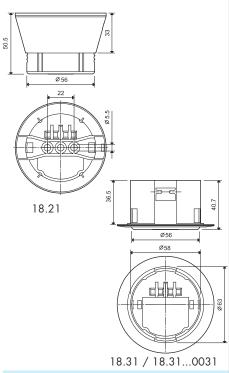
Approvals (according to type)



Features

Movement detector for internal installations

- Ceiling mounting
- Small size
- Adjustable ambient light intervention threshold
- Adjustable Light On Time
- Wide angle of survey



18.21



- 1 NO (SPST-NO) 10 A

- Internal ceiling installation
 Surface mounting
 Output connected to supply voltage

18.31



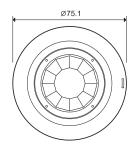
- 1 NO (SPST-NO) 10 A
- Internal ceiling installationRecessed mounting
- Output connected to supply voltage

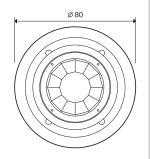
18.31...0031



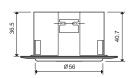


- 1 NO 10 A
- Internal ceiling installationRecommended for applications with high ceilings (up to 6
- meters)
 Light ON time after last detection (30 s...35 min)









Contact specification						
Number of contacts	1 NO (SPST-NO)		1 NO (SPST-NO)		1 NO (SPST-NO)	
Rated current/Maximum peak current A	10/20 (100 A - 5 ms)		10/20 (100 A - 5 ms)		10/20 (100 A - 5 ms)	
Rated voltage/Maximum switching voltage V AC	230/230		230/230		230/230	
Rated load AC1 VA	2,300		2,300		2,300	
Rated load AC15 (120/230 V) VA	250	450	250	450	250	450
Nominal lamp rating:incandescent (120/230 V) W	500	1,000	500	1,000	500	1,000
compensated fluorescent (120/230 V) W	200	350	200	350	200	350
uncompensated fluorescent (120/230 V) W	250	500	250	500	250	500
halogen (120/230 V) W	500	1,000	500	1,000	500	1,000
Standard contact material	AgSnO ₂		$AgSnO_2$		AgSnO ₂	
Coil specification						

uncompensated fluorescent (120/230 V) W		250	500	250	500	250	500	
halogen (120/230 V) W		500	1,000	500	1,000	500	1,000	
Standard contact material			AgSnO ₂		AgSnO ₂		AgSnO ₂	
Coil specification								
Nominal voltage V AC (50/60 Hz))/60 Hz)	120230		120230		120230	
		DC	_		_		_	
Rated power AC/DC	Rated power AC/DC VA (50 Hz)/W		2/1		2/1		2/1	
Operating range V AC (50/60 Hz))/60 Hz)	96253		96253		96253	
DC		DC	_		_		_	
Technical data								
Electrical life at rated load AC1 cycles		100	· 10³	100 · 10³		100	· 10³	
Ambient light intervention threshold lx		5350		5350		5350		
Light on time after last detection			10 s12 min		10 s12 min		30 s35 min	
Angle of survey		110°		110°		110°		
Sensing area diameter m		See diagram page 6		See diagram page 6		See diagram page 6		
Ambient temperature range °C		°C	-10+50		-10+50		-10+50	
Protection category			IP 40		IP 40		IP 40	
Approvals (according to	type)			CE @	- (1)		CE	Œ

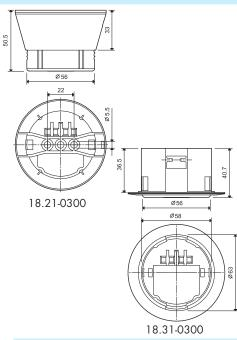
18 Series - Movement detector 10 A



Features

Movement detector for internal installations, with potential free contact

- Applications where interface to PLC or BMS is required
- Ceiling mounting
- Small size
- Adjustable ambient light intervention thresholdAdjustable Light On Time
- Wide angle of survey





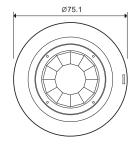


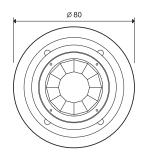
- 1 NO (SPST-NO) 10 A
- Internal ceiling installationSurface mounting
- Output with potential free contact





- 1 NO (SPST-NO) 10 A
- Internal ceiling installationRecessed mounting
- Output with potential free contact



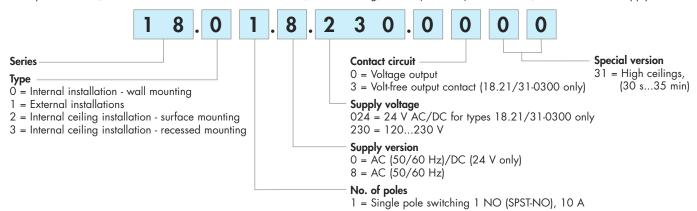


	18.31-0300		
Contact specification			
Number of contacts		1 NO (SPST-NO)	1 NO (SPST-NO)
Rated current/Maxim	um peak current A	10/20 (100 A - 5 ms)	10/20 (100 A - 5 ms)
Rated voltage/Maximu	um switching voltage V AC	250/400	250/400
Rated load AC1 VA		2,500	2,500
Rated load AC15	(230 V) VA	450	450
Nominal lamp rating:	incandescent (230 V) W	1,000	1,000
compensate	ed fluorescent (230 V) W	350	350
uncompensate	ed fluorescent (230 V) W	500	500
	halogen (230 V) W	1,000	1,000
Standard contact mat	rerial	AgSnO ₂	AgSnO ₂
Coil specification			
Nominal voltage	V AC (50/60 Hz)	120230	120230
	V AC (50/60 Hz)/DC	24	24 V
Rated power AC/DC VA (50 Hz)/W		2/1	2/1
Operating range	V AC (50/60 Hz)	96253	96253
	V AC (50/60 Hz)/DC	19.226.4	19.226.4
Technical data			
Electrical life at rated	load AC1 cycles	100 · 10³	100 · 10³
Ambient light intervention threshold lx		5350	5350
Light on time after last detection		10 s12 min	10 s12 min
Angle of survey		110°	110°
Sensing area diameter m		See diagram page 6	See diagram page 6
Ambient temperature range °C		-10+50	-10+50
Protection category		IP 40	IP 40
Approvals (according	to type)	CE	₽

finder

Ordering information

Example: 18 series, movement detector for internal installations, wall mounting, 1 NO (SPST-NO) 10 A contact, 120...230 V AC supply.

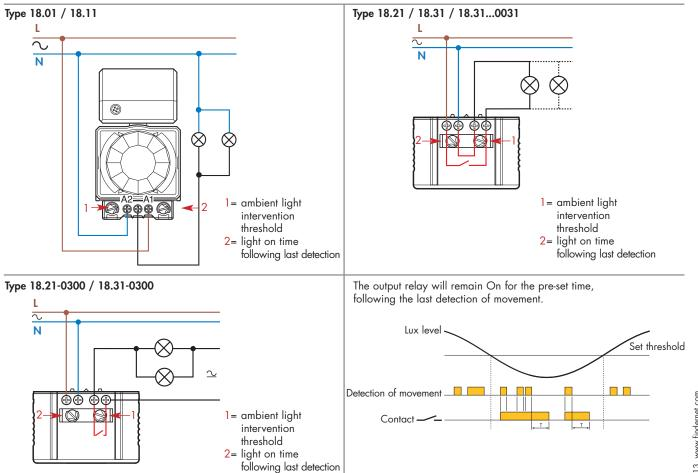


Technical data

Insulation		
Dielectric strength between open contacts	s V AC	1,000
Between supply and contact	V AC	1,500 (types 18.210300, 18.310300)
Other data		
Screw torque	Nm	0.5
Max. cable size	mm ²	1.5


- Following the initial power-on, and power-on following a power interruption, the detector makes a hardware-software initialisation for approximately 30 seconds. However, the behavior of the output during this 30 seconds will depend on certain circumstances:
- If the detector was in the On state before the power interruption, and if the lighting level is (currently) below the pre-set threshold, then the output contact will immediately close when the power is re-applied, for the time delay set by the potentiometer (irrespective of whether movement is being detected).
- If the detector was in the Off state before the power interruption, or if the ambient light is currently over the pre-set threshold, then the detector will not switch-on until the end of the initialisation phase (assuming movement is then detected).

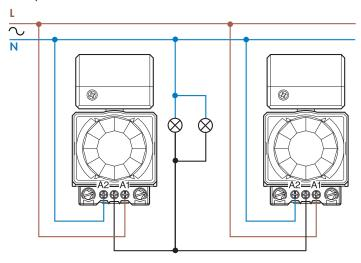
Wiring diagram





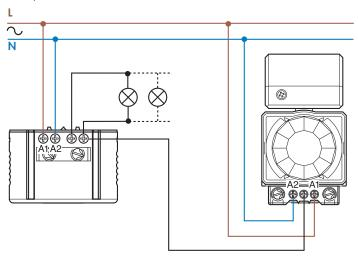
Wiring diagram - Parallel connection





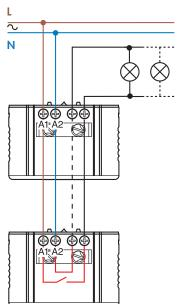
Note: keep the polarity indicated for Phase and Neutral

Type 18.01 / 18.21



Note: keep the polarity indicated for Phase and Neutral

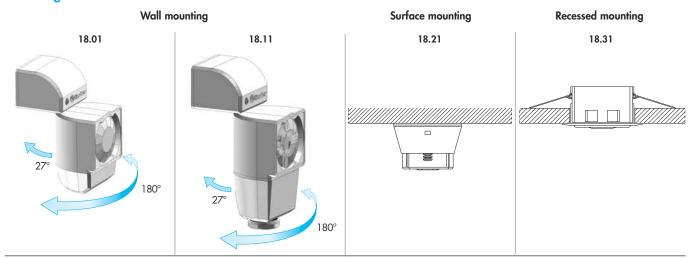
Type 18.21 / 18.31 / 18.31...0031



Note: keep the polarity indicated for Phase and Neutral

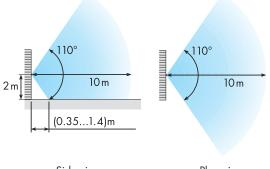
18 Series - Movement detector 10 A

Mounting and orientation

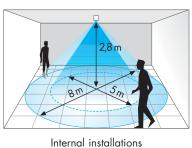


Sensing area

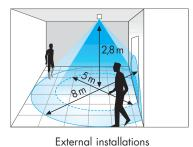
18.01, 18.11 - Wall mounting



18.01 - Ceiling mounting



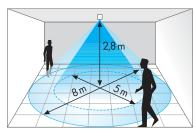
18.11 - Ceiling mounting



Side view

Plan view

18.21, 18.31 - Internal ceiling installation, surface mounting or recessed mounting

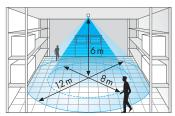


Single installation

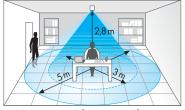
2,8 m

Multiple installation

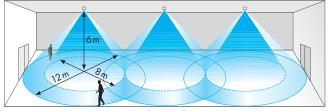
18.31...0031 - High ceilings installations



For applications with high ceilings (up to 6 meters)



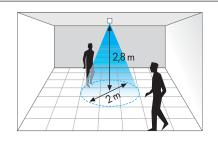
Movement and presence detector



Multiple installation

Accessories





Beam limiter for 18.21 and 18.31 movement detectors

Reduces the area of survey to 2 meters diameter (versus 8m) at an installation height of 2.8 meters.

(Note: with the beam limiter the ambient light intervention threshold feature will be increased significantly)