


4-CONDUCTOR TERMINAL STRIP LATERAL MARKING WITH FIXING FLANGE MOUNTING


© 1992 - 2011 CADENAS GmbH

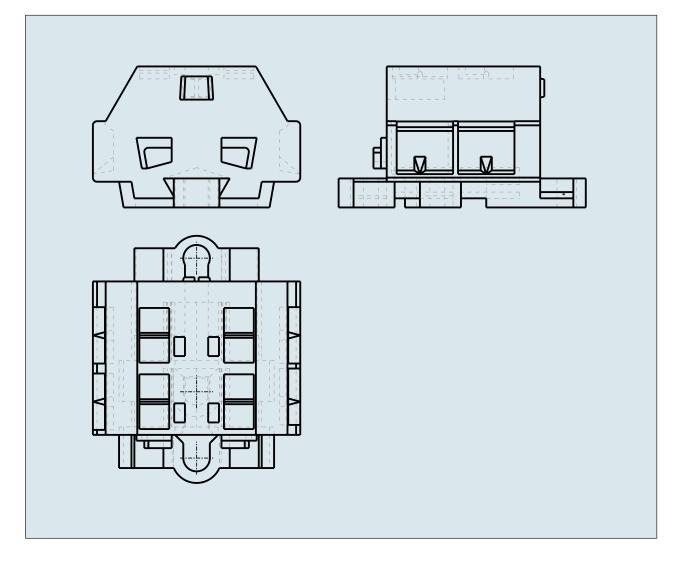
PDF DATASHEET

260-202 TO 260-212











4-CONDUCTOR TERMINAL STRIP LATERAL MARKING WITH FIXING FLANGE MOUNTING

260-202 TO 260-212

PDF DATASHEET

© 1992 - 2011 CADENAS GmbH

ITEM-NO. (ITEM-NO.)	260-202
Cross section1 (Cross section / mm²)	0.08 - 1.5
Cross section2 (Cross section / AWG)	28 - 16
Strip length (Strip length / mm)	8 - 9
Measured voltage (Measured voltage / V)	400
Measured shock voltage (Measured shock voltage / kV)	6
Pollution degree (Pollution degree)	3
Current intensity (Current intensity / A)	18
P (NO. OF POLES)	2
Height (Height / mm)	17
Width (Width / mm)	30.5
Depth (Depth / mm)	25
No. of connection Points (No. of connection Points)	8
No. of potentials (No. of potentials)	2
COLOR (COLOR)	grau
WEIGHT (WEIGHT / g)	6.33
Comment (Comment)	L = (No. of poles x pole width) L1 = L + 8,1 mm L2 = L + 14,5 mm