



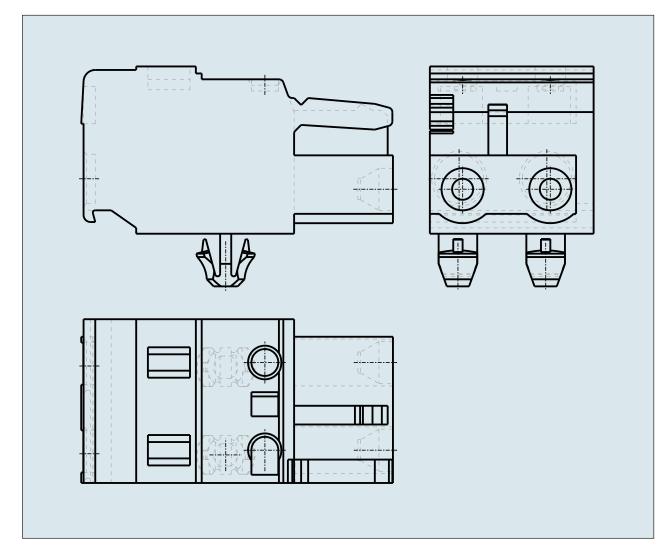
FEMALE PLUG WITH SNAP-IN MOUNTING FOOT PIN SPACING 7.5 MM / 0.295 IN 100% PROTECTED AGAINST MISMATING

© 1992 - 2011 CADENAS GmbH











FEMALE PLUG WITH SNAP-IN MOUNTING FOOT PIN SPACING 7.5 MM / 0.295 IN 100% PROTECTED AGAINST MISMATING

© 1992 - 2011 CADENAS GmbH

PDF DATASHEET

721-202/008-000 TO 721-212/008-000

,	721-203/008-000
Cross section1 (Cross section / mm²)	0.08 - 2.5
Cross section2 (Cross section / AWG)	28 - 12
Strip length (Strip length / mm) 8	3 - 9
Measured voltage (Measured voltage / V) 63	330
Measured shock voltage (Measured shock voltage / kV) 6	3
Pollution degree (Pollution degree) 2	2
Current intensity (Current intensity / A)	6
RM (PIN SPACING / mm) 7.	7.5
P (NO. OF POLES)	3
Height (Height / mm)	4.3
Width (Width / mm) 2	21.5
Depth (Depth / mm) 26	26.45
No. of connection Points (No. of connection Points)	3
No. of potentials (No. of potentials)	3
COLOR (COLOR)	ichtgrau
WEIGHT (WEIGHT / g) 6.	3.329
Comment (Comment)	_ = (No. of poles - 1) x Pin Spacing + 5 mm +