



## ANGLED FEMALE PLUG WITH SNAP-IN MOUNTING FOOT PIN SPACING 7.5 MM / 0.295 IN 100% PROTECTED AGAINST MISMATING

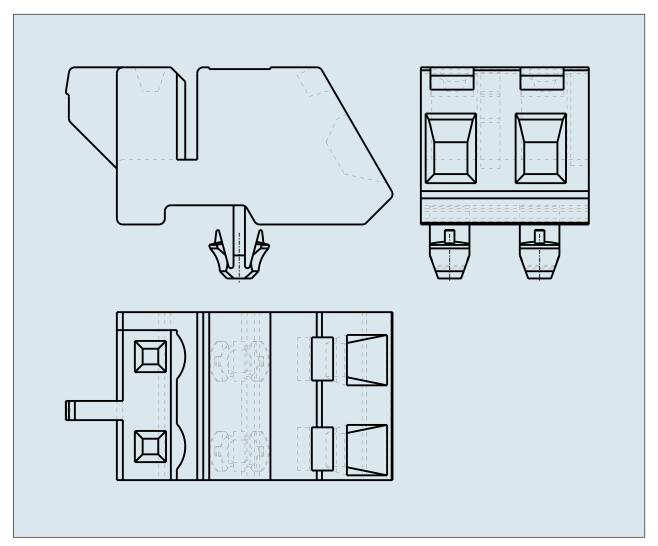


© 1992 - 2011 CADENAS GmbH











## ANGLED FEMALE PLUG WITH SNAP-IN MOUNTING FOOT PIN SPACING 7.5 MM / 0.295 IN 100% PROTECTED AGAINST MISMATING 721-332/008-000 TO 721-342/008-000

**PDF DATASHEET** 

© 1992 - 2011 CADENAS GmbH

ITEM-NO. (ITEM-NO.)	721-340/008-000
Cross section1 (Cross section / mm <sup>2</sup> )	0.08 - 2.5
Cross section2 (Cross section / AWG)	28 - 12
Strip length (Strip length / mm)	8 - 9
Measured voltage (Measured voltage / V)	630
Measured shock voltage (Measured shock voltage / kV)	6
Pollution degree (Pollution degree)	2
Current intensity (Current intensity / A)	12
RM (PIN SPACING / mm)	7.5
P (NO. OF POLES)	10
Height (Height / mm)	13.1
Width (Width / mm)	74
Depth (Depth / mm)	23
No. of connection Points (No. of connection Points)	10
No. of potentials (No. of potentials)	10
COLOR (COLOR)	lichtgrau
WEIGHT (WEIGHT / g)	
Comment (Comment)	L = (No. of poles - 1) x Pin Spacing + 5 mm + 1,5 mm