



ANGLED FEMALE PLUG WITH FIXING FLANGE PIN SPACING 7.5 MM / 0.295 IN 100% PROTECTED AGAINST MISMATING

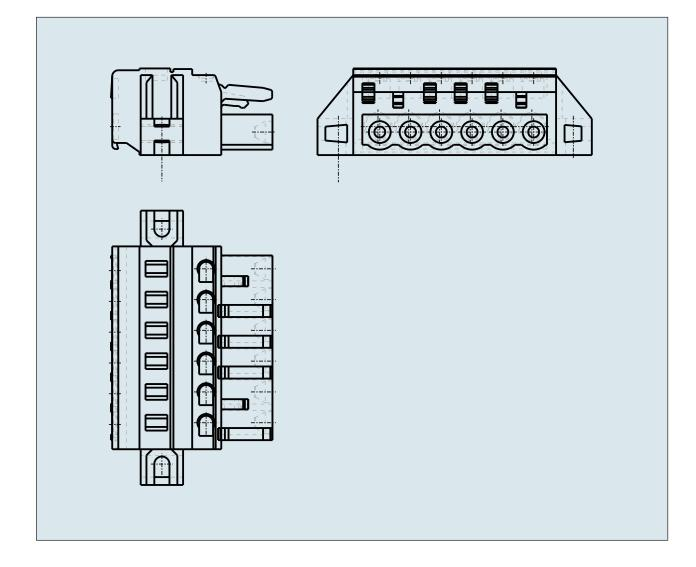
PDF DATASHEET

© 1992 - 2011 CADENAS GmbH











ANGLED FEMALE PLUG WITH FIXING FLANGE PIN SPACING 7.5 MM / 0.295 IN 100% PROTECTED AGAINST MISMATING

PDF DATASHEET

© 1992 - 2011 CADENAS GmbH

231-306/027-000 TO 231-324/027-000

ITEM-NO. (ITEM-NO.)	231-316/027-000
Cross section1 (Cross section / mm²)	0.08 - 2.5
Cross section2 (Cross section / AWG)	28 - 12
Strip length (Strip length / mm)	8 - 9
Measured voltage (Measured voltage / V)	320
Measured shock voltage (Measured shock voltage / kV)	4
Pollution degree (Pollution degree)	2
Current intensity (Current intensity / A)	16
RM (PIN SPACING / mm)	5.08
P (NO. OF POLES)	16
Height (Height / mm)	14.3
Width (Width / mm)	96.08
Depth (Depth / mm)	26.45
No. of connection Points (No. of connection Points)	16
No. of potentials (No. of potentials)	16
COLOR (COLOR)	orange
WEIGHT (WEIGHT / g)	29.98
Comment (Comment)	L1 = (No. of poles x Pin Spacing) + 3 mm L2 = (No. of poles x Pin Spacing) + 8,8 mm L3 = (No. of poles x Pin Spacing) + 14,8 mm