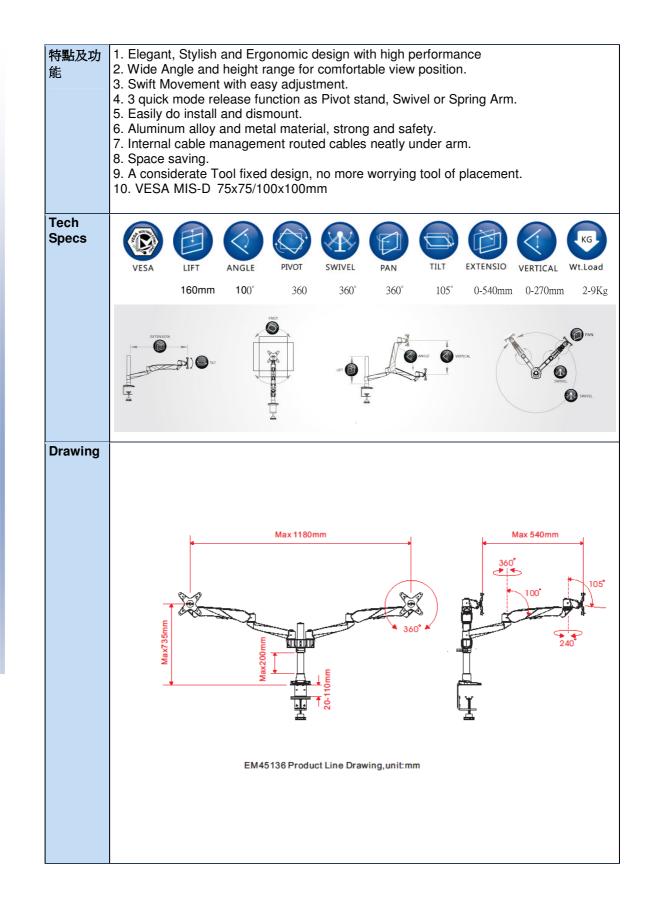
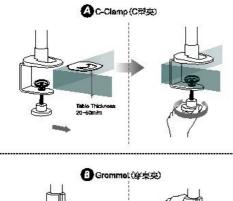
Product Spec Sheet

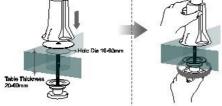
Diamond Serials--Dual 2 Joint Spring Arm 2in1(C-Clamp + Grommet) Type Monitor Arm

QUNCS Install & Dismount

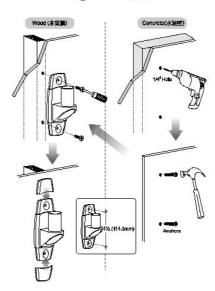


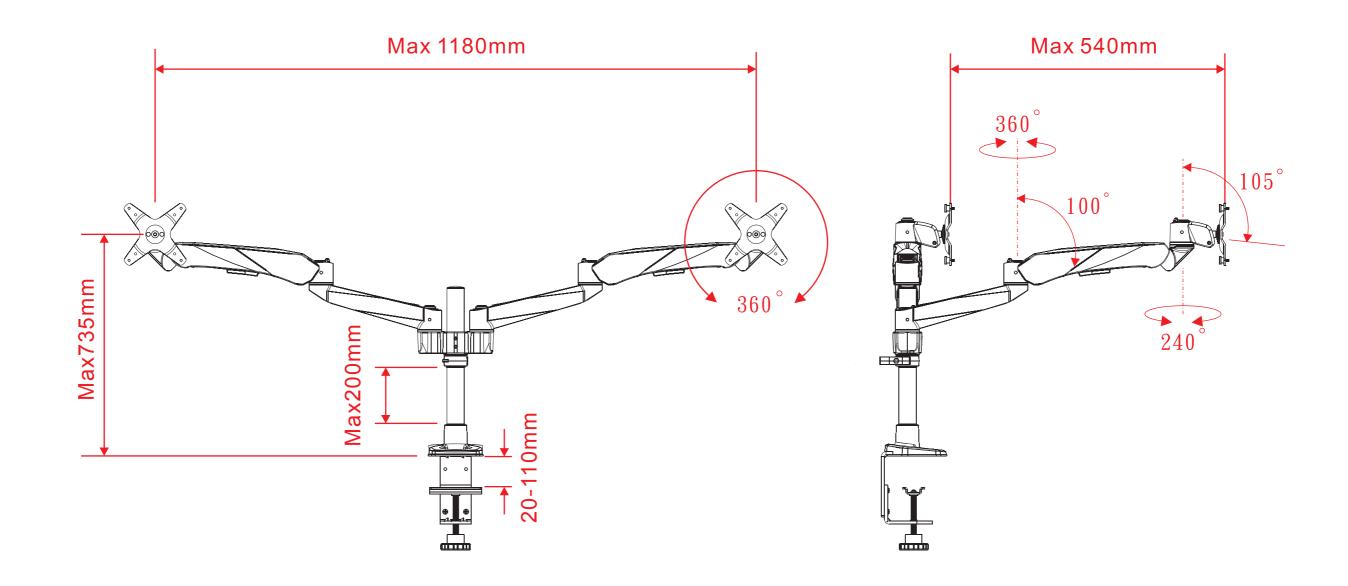




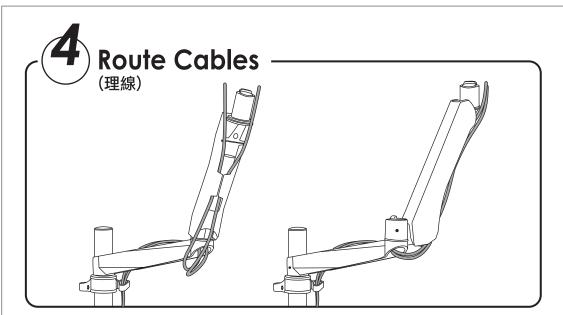


GWall Mount (壁掛型)





EM45136 Product Line Drawing, unit:mm



Supplied Parts and Hardwares (包裝內部品及五金件)

民国修款 (Scope of Guarantee)

- 2. 為提高服務效率,請在維修保固及換貨時提供購買發票或本保證書。
- 在購買商品時,請務必填寫購買日並加蓋店章,如有記載遺漏,會造成在保證期限內無法免費維修。
 如超過保固期,消費者必須負擔零件及維修服務費。
- 3. 請按於III的「一方在一方不定的」」又推定「小不定」。 5. 請按說IIII書內之規格限制,正常使用本產品,如使用者使用超過產品規格之承受重量,造成產品受損故障,雖在保固期內,將不負責維修或 消費者必須負擔零件及維修服務費。
- 1. Consumer's satisfaction with our products is the goal that we have been heading for. To assure the best after-sale service to consumers
- and ensure consumer's rights, please read carefully the information stated in the instruction manual. 2. To enhance our service efficiency, please provide purchase invoice or warranty card if request for product maintenance or merchandise
- exchange.
 3. The actual date of purchase and affixed seal by distributor on warranty card is required. Free after-sale service will not be guaranteed
- even under warranty period should any incomplete purchase information.
- The costs of components and maintenance will be at consumer's expense should the product is invalid for warranty period.
 Please refer to specification limitation specified in the instruction manual for correct usage. Even under the warranty period, this warranty does not cover the problems or damage resulting from the loading weight that excesses the specification specified in the instruction manual; and the costs of components and maintenance will be at consumer's expense.

Warning:

- Please lift arm up to highest position while removing the monitor. The monitor arm could bounce upward to cause personal injury
- when the weight of monitor is removed. 卸下螢幕時,請將支架移到最上端,因為維持平衡的螢幕重量被移

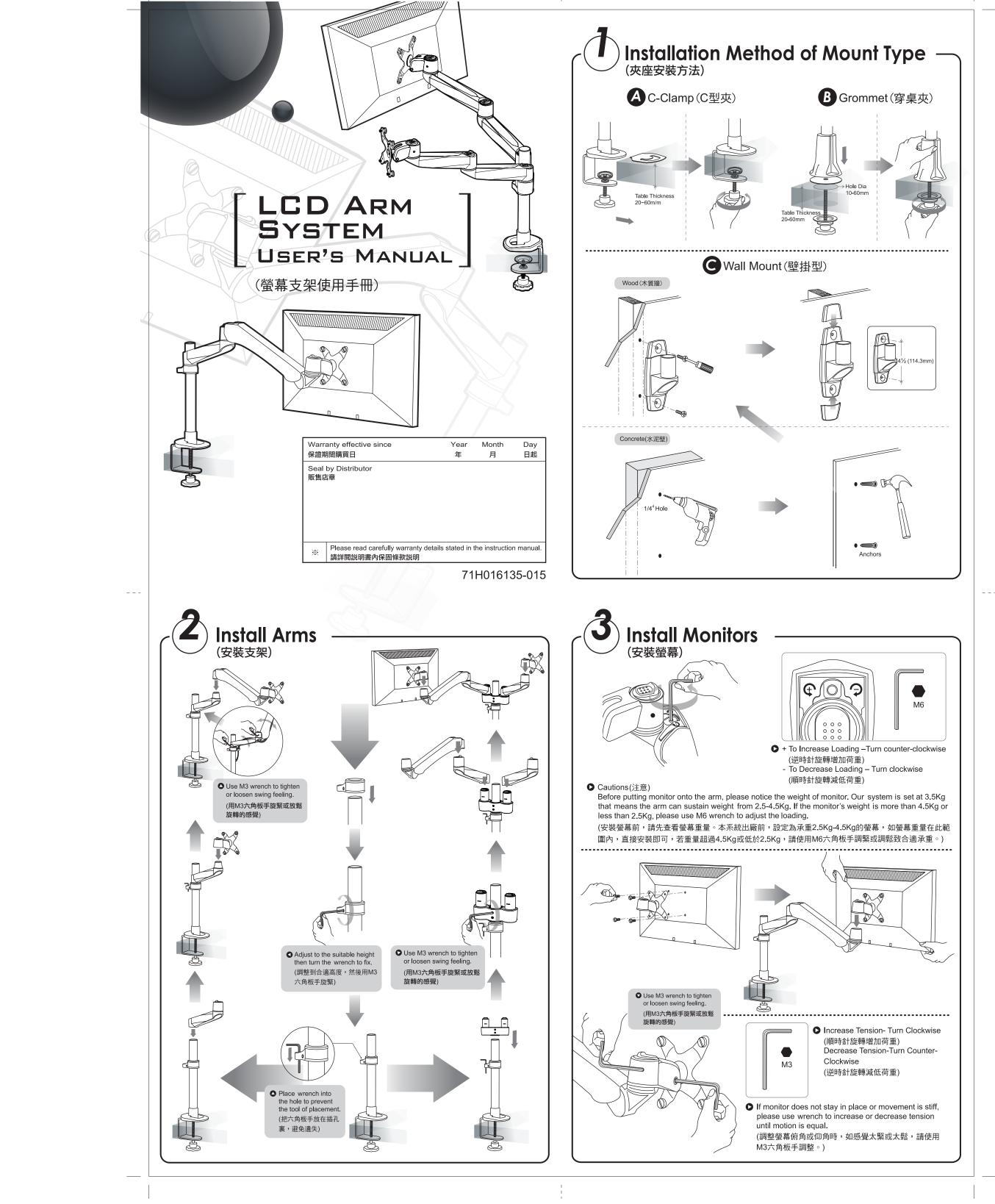
開時,支架會反彈,可能會造成傷害。



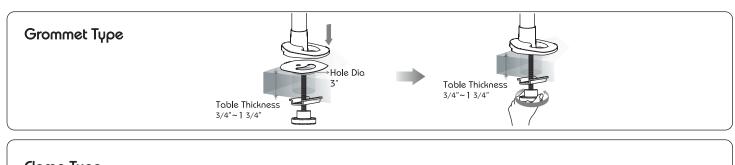
																																						/					
Motel 型號 Parts	EM31111	EM31116	EM31136	EM31114	EM32111	EM32116	EM32136	EM32114	EM33111	EM33116	EM33136	EM33114	EM34111	EM34116	EM34136	EM34114	EM34121	EM34126	EM34036	EM35111	EM35116	EM35136	EM35114	EM35121 EM35126	EM35036	EM43111	EM43116	EM43136	EM43114	EM45111	EM45116	EM45136	EM45114	EM45121	EM45126	EM45036 EM52111		EM55111	EM55116	EM55136	EM53211	EM53216	EM53236
C-Clamp (C型夾座)		•				•				•				•				•			•			•			•				•				•			•	•			•	
Grommet (穿桌夾座)	•				•				•				•				•			•				•		•				•				•		•		•			•		
2 in 1 (2合1)			•				•				•				•				•			•			•			•				•				•				•			•
Wall Mount (牆座)				•				•				•				•							•						•				•										
M6 Wrench (M6六角板手)													•	•	•	•	•	•	•	•	•	• •	• •	• •	•					• x2		• (3 x	• (x3)	• x3									
M3 Wrench (M3六角板手) M3	•	•	•	•	•	•	•	•	•	•	•	•	•	•	•	•	•	•	•	•	•	•	•	• •	•	• x2	• x2	• x2	• x2	• x2						• x2 x		• •	• (x3)	• x3	• x3	• x3	• x3
EVA Cushion (軟墊) 🛛 📀	•	•	•		•	•	•		•	•	•		•	•	•		•	•	•	•	•	•		• •	•	•	•	•		•	•	•		•	•	• •	• •	• •	•				•
Ancorex2 Screwx2 (壁虎x2 螺釘x2)				•				•				•				•							•						•				•										
Spring Arm(懸臂)													•	•	•	•	•	•	•	•	•	•	•	• •	•					• x2		• •	• (• x3									
Swivel Arm (延伸臂)					•	•	•	•	• x2	• x2	• x2	• x2								•	•	•	•	• •	•	• x4	• x4	• x4	• x4	• x2	• x2	• x2	• x2	• x2	• x2	• x2 x3) .3 ×	• (2 x	• x2 >	• x2	• x4		• x4
Monitor Mount (螢幕固定座) 🖼	•	•	•	•	•	•	•	•	•	•	•	•	•	•	•	•	•	•	•	•	•	•	•	• •	•	• x2	• x2 x	• •) ((3 x	• (x3)	• x3	x3	• x3	• x3									
Hand Screwx4 (手旋螺絲x4) ()	•	•	•	•	•	•	•	•	•	•	•	•	•	•	•	•	•	•	•	•	•	•	•	• •	•		• x2	• x2	• x2	• x2				•		*2 x		• •		•	•		• x3
Cable Clip (理線夾)	•	•	•		•	•	•		•	•	•		•	•	•					•	•	•				•	•	•	•	•	•	•				×	2 y		• (x2)				• x2
Dual Stand (分支座)																										•	•	•	•	•	•	•	•	•	•	• •	•	• •	•	•	•	•	•

Features and Specification (功能特性)

	VESA	LIFT	ANGLE	PIVOT	SWIVEL	PAN	TILT	EXTENSION	VERTICAL	KG Wt.Load		VESA	LIFT	ANGLE	PIVOT	SWIVEL	PAN	TILT	EXTENSION	VERTICAL	KG Wt.Load
EM31111	MIS-D (75x75/100x100)	200mm	0	360°	0	360°	105°	0	0	≦14kg	EM35114	MIS-D (75x75/100x100)	0	100°	360°	360°	240°	105°	540mm	270mm	2~9kg
EM31116	MIS-D (75x75/100x100)	200mm	0	360°	0	360°	105°	0	0	≦14kg	EM35121	MIS-D (75x75/100x100)	0	100°	360°	360°	240°	105°	540mm	270mm	2~9kg
EM31136	MIS-D (75x75/100x100)	200mm	0	360°	0	360°	105°	0	0	≦14kg	EM35126	MIS-D (75x75/100x100)	0	100°	360°	360°	240°	105°	540mm	270mm	2~9kg
EM31114	MIS-D (75x75/100x100)	0	0	360°	0	180°	105°	0	0	≦14kg	EM35036	MIS-D (75x75/100x100)	0	100°	360°	360°	240°	105°	540mm	270mm	2~9kg
EM32111	MIS-D (75x75/100x100)	200mm	0	360°	360°	360°	105°	210mm	0	≦14kg	EM43111	MIS-D (75x75/100x100)	160mm	0	360°	360°	360°	105°	420mm	0	Pole Max Loading ≦20kg
EM32116	MIS-D (75x75/100x100)	200mm	0	360°	360°	360°	105°	210mm	0	≦14kg	EM43116	MIS-D (75x75/100x100)	160mm	0	360°	360°	360°	105°	420mm	0	Pole Max Loading ≦20kg
EM32136	MIS-D (75x75/100x100)	200mm	0	360°	360°	360°	105°	210mm	0	≦14kg	EM43136	MIS-D (75x75/100x100)	160mm	0	360°	360°	360°	105°	420mm	0	Pole Max Loading ≦20kg
EM32114	MIS-D (75x75/100x100)	0	0	360°	180°	360°	105°	210mm	0	≦14kg	EM43114	MIS-D (75x75/100x100)	0	0	360°	360°	360°	105°	420mm	0	≦30kg
EM33111	MIS-D (75x75/100x100)	200mm	0	360°	360°	360°	105°	420mm	0	≦14kg	EM45111	MIS-D (75x75/100x100)	160mm	100°	360°	360°	240°	105°	540mm	270mm	Pole Max Loading ≦20kg
EM33116	MIS-D (75x75/100x100)	200mm	0	360°	360°	360°	105°	420mm	0	≦14kg	EM45116	MIS-D (75x75/100x100)	160mm	100°	360°	360°	240°	105°	540mm	270mm	Pole Max Loading ≦20kg
EM33136	MIS-D (75x75/100x100)	200mm	0	360°	360°	360°	105°	420mm	0	≦14kg	EM45136	MIS-D (75x75/100x100)	160mm	100°	360°	360 °	240°	105°	540mm	270mm	Pole Max Loading ≦20kg
EM33114	MIS-D (75x75/100x100)	0	0	360°	360 °	360°	105°	420mm	0	≦14kg	EM45114	MIS-D (75x75/100x100)	0	100°	360°	360°	240°	105°	540mm	270mm	Each Arm ≦9kg
EM34111	MIS-D (75x75/100x100)	200mm	100°	360°	360°	240°	105°	330mm	270mm	2~9kg	EM45121	MIS-D (75x75/100x100)	0	100°	360°	360°	240°	105°	540mm	270mm	Each Arm ≦9kg
EM34116	MIS-D (75x75/100x100)	200mm	100°	360°	360°	240°	105°	330mm	270mm	2~9kg	EM45126	MIS-D (75x75/100x100)	0	100°	360°	360°	240°	105°	540mm	270mm	Each Arm ≦9kg
EM34136	MIS-D (75x75/100x100)	200mm	100°	360°	360°	240°	105°	330mm	270mm	2~9kg	EM45036	MIS-D (75x75/100x100)	0	100°	360°	360°	240°	105°	540mm	270mm	Each Arm ≦9kg
EM34114	MIS-D (75x75/100x100)	0	100°	360°	180°	240°	105°	330mm	270mm	2~9kg	EM52111	MIS-D (75x75/100x100)	350mm	0	360°	360°	360°	105°	210mm	0	Pole Max Loading ≦20kg
EM34121	MIS-D (75x75/100x100)	0	100°	360°	360°	240°	105°	330mm	270mm	2~9kg	EM55111	MIS-D (75x75/100x100)	330mm	100°	360°	360°	240°	105°	540mm	270mm	Pole Max Loading ≦20kg
EM34126	MIS-D (75x75/100x100)	0	100°	360°	360°	240°	105°	330mm	270mm	2~9kg	EM55116	MIS-D (75x75/100x100)	330mm	100°	360°	360°	240°	105°	540mm	270mm	Pole Max Loading ≦20kg
EM34036	MIS-D (75x75/100x100)	0	100°	360°	360°	240°	105°	330mm	270mm	2~9kg	EM55136	MIS-D (75x75/100x100)	330mm	100°	360°	360°	240°	105°	540mm	270mm	Pole Max Loading ≦20kg
EM35111	MIS-D (75x75/100x100)	200mm	100°	360°	360°	240°	105°	540mm	270mm	2~9kg	EM53211	MIS-D (75x75/100x100)	330mm	0	360°	360°	360°	105°	420mm	0	Pole Max Loading ≦20kg
EM35116	MIS-D (75x75/100x100)	200mm	100°	360°	360°	240°	105°	540mm	270mm	2~9kg	EM53216	MIS-D (75x75/100x100)	330mm	0	360°	360°	360°	105°	420mm	0	Pole Max Loading ≦20kg
EM35136	MIS-D (75x75/100x100)	200mm	100°	360°	360°	240°	105°	540mm	270mm	2~9kg	EM53236	MIS-D (75x75/100x100)	330mm	0	360°	360°	360°	105°	420mm	0	Pole Max Loading ≦20kg

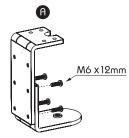


Pole with Clamp/Grommet Attachment User's Manual



Clamp Type Unscrew Hand-Turn Screw and separate Hand-Turn Screw and Long Metal Plate from the Mount. Step Service Kit 0 1 Screw M4x15mm, Round Head, Philips Drive Male Round Washer 1 2 Female Round Washer ß 1 4 Metal C Clamp(L) 1 6 Metal C Clamp(S) 1 6 Screw M6x12mm, Round Head, Philips Drive 4 7 Screw M5x14mm, Flat Head, Hex Socket Screw 4 1 8 Pole with Clamp/Grommet Attachment User's Manual

Depends on the desk thickness, assemble 2 pieces of metal clamp at suitable screw holes with 4 screws (M5x15mm, round head, Philips Drive).





Remark	'n
Desk thickness >50mm(1.97"), refer to chart A left.	
Desk thickness<50mm(1.97"), refer to chart B left.	1
· · · · · · · · · · · · · · · · · · ·	J



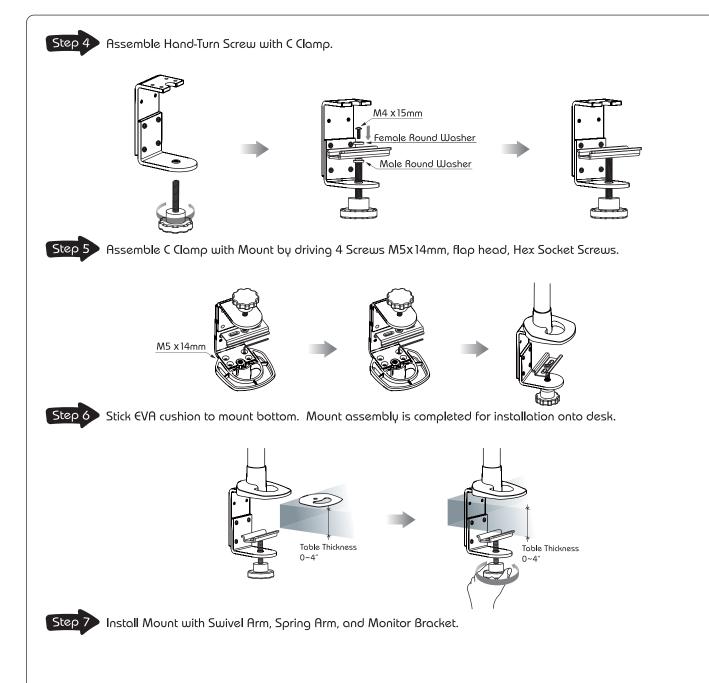
Step 2

Step 3 Get Screw (M4x15mm, Round Head, Philips Drive), Male & Female Round Washers from Service Kit.









Parts & Hardware

Parts		ϘTY	Remark	Parts	ϘTY	Remark
Mount with Pole, Pole Cap, and Adjustment Ring	H	1	No Adjustment Ring on 82mm Clamp Mount	Female Round Washer	1	Inside Service Kit
Hand-Turn Screw(Attached with Mount)	Ś	1		Metal C Clamp(L)	1	Inside Service Kit
EVA Cushion (Attached with Mount)	(\mathfrak{S})	1		Metal C Clamp(S)	1	Inside Service Kit
Long Metal Plate(Attached with Mount)		1		Screw Móx 12mm, Round Head, Philips Drive	4	Inside Service Kit
Screw M4x15mm, Round Head, Philips Drive	Ð	1	Inside Service Kit	Screw M5x14mm, Flat Head, Hex Socket Screw 🍳	4	Inside Service Kit
Male Round Washer	0	1	Inside Service Kit	Pole with Clamp/Grommet Attachment User's Manual	1	Inside Service Kit

Tool

Tools Item	ΩТY	Remark
M3 Wrench	1	Inside Service Kit of Monitor Bracket
#3 Philips Screw Driver	1	Provided by users