## U.I. Lapp GmbH

# **DATASHEET**



**EPIC® TB-H-BE 24** 

70317100 14.11.2013

For convenient, clear wiring in control cabinets. Assembly in panel-mount base housings. Standard H-BE inserts for use with switch cabinets

Pluggable with H-BE male inserts in hoods

Fastening on side = "left" means that when mounting the terminal adapter on the left wall of a control cabinet, the PE connection and pin "1" are on the "top" side





#### Info

Plug connection for control cabinets

### **Application range**

Control cabinet manufacturing Plant engineering

#### Remark

Photographs are not to scale and do not represent detailed images of the respective products.

**Technical Data** 

Article: TB-H-BE 24 BRE

Version: female
Fastening on side: right
Contacts: 1 - 24
Pieces / PU: 10

Rated voltage (V): IEC: 500 V

UL: 600 V CSA: 600 V

Rated impulse voltage: 6 kV

Rated current (A): IEC: 16 A

UL: 16 A CSA: 16 A

Contacts: Copper alloy, hard silver-plated

Number of contacts: 24 + PE

Termination methods: Screw termination: 0.5 - 4 mm<sup>2</sup>


Cycle of mechanical operation: 200


Temperature range: -40 °C to +100 °C, short-term up to +125 °C

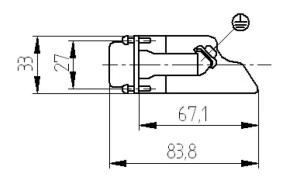
Degree of soiling: 3

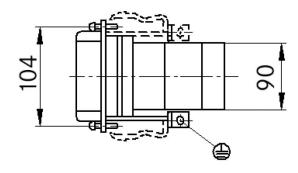
Product Management Document: EPIC® TB-H-BE 24 1 / 2	Product Management Docs
-----------------------------------------------------	-------------------------

U.I. Lapp GmbH	DATASHEET	LAPP GROUP
	EPIC® TB-H-BE 24	70317100
	EFICO I B-N-BE 24	14.11.2013









Product Management	Document: EPIC® TB-H-BE 24	2/2