

1.6X0.8mm SMD CHIP LED LAMP

Part Number: KP-1608SYCK

Super Bright Yellow

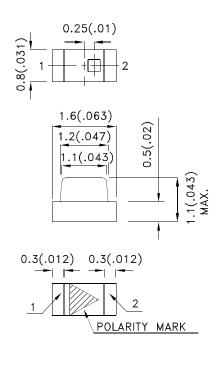
Features

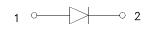
- 1.6mmX0.8mm SMT LED, 1.1mm thickness.
- Low power consumption.
- Wide viewing angle.
- Ideal for backlight and indicator.
- Various colors and lens types available.
- Package: 2000pcs / reel.
- Moisture sensitivity level : level 3.
- RoHS compliant.

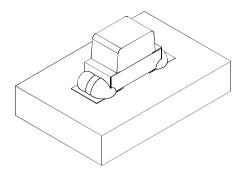
Description

The Super Bright Yellow device is made with AlGaInP (on GaAs substrate) light emitting diode chip.

Package Dimensions







- 1. All dimensions are in millimeters (inches).
- 2. Tolerance is ±0.1(0.004") unless otherwise noted.
- 3.The specifications, characteristics and technical data described in the datasheet are subject to change without prior notice.
 4.The device has a single mounting surface. The device must be mounted according to the specifications.





SPEC NO: DSAB5347 **REV NO: V.18B** DATE: SEP/26/2012 PAGE: 1 OF 5 **APPROVED: WYNEC CHECKED: Allen Liu** DRAWN: D.M.Su ERP: 1203000080

Selection Guide

Part No.	Dice	Lens Type	lv (mcd) [2] @ 20mA		Viewing Angle [1]
			Min.	Тур.	201/2
KP-1608SYCK	Super Bright Yellow (AlGaInP)	Water Clear	80	150	120°

- 1. 01/2 is the angle from optical centerline where the luminous intensity is 1/2 of the optical peak value.
 2. Luminous intensity/ luminous Flux: +/-15%.
- 3. Luminous intensity value is traceable to the CIE127-2007 compliant national standards.

Electrical / Optical Characteristics at TA=25°C

Symbol	Parameter	Device	Тур.	Max.	Units	Test Conditions
λpeak	Peak Wavelength	Super Bright Yellow	590		nm	IF=20mA
λD [1]	Dominant Wavelength	Super Bright Yellow	590		nm	IF=20mA
Δλ1/2	Spectral Line Half-width	Super Bright Yellow	20		nm	IF=20mA
С	Capacitance	Super Bright Yellow	20		pF	VF=0V;f=1MHz
VF [2]	Forward Voltage	Super Bright Yellow	2	2.5	V	IF=20mA
lR	Reverse Current	Super Bright Yellow		10	uA	V _R =5V

Notes:

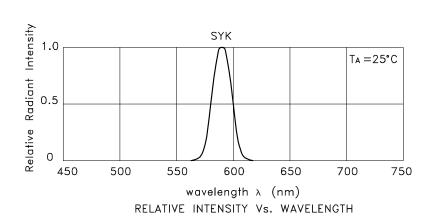
- 1.Wavelength: +/-1nm. 2. Forward Voltage: +/-0.1V.
- 3. Wavelength value is traceable to the CIE127-2007 compliant national standards.

Absolute Maximum Ratings at TA=25°C

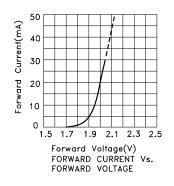
Parameter	Super Bright Yellow	Units	
Power dissipation	75	mW	
DC Forward Current	30	mA	
Peak Forward Current [1]	175	mA	
Reverse Voltage	5	V	
Operating Temperature	-40°C To +85°C		
Storage Temperature	-40°C To +85°C		

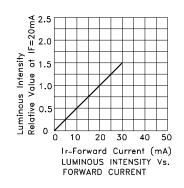
1. 1/10 Duty Cycle, 0.1ms Pulse Width.

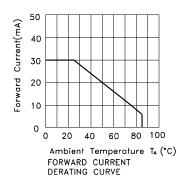
DATE: SEP/26/2012 PAGE: 2 OF 5 SPEC NO: DSAB5347 REV NO: V.18B APPROVED: WYNEC **CHECKED: Allen Liu** DRAWN: D.M.Su ERP: 1203000080

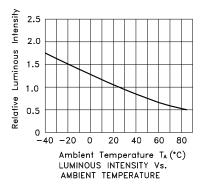


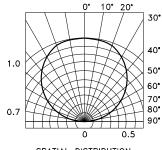
Super Bright Yellow KP-1608SYCK











SPATIAL DISTRIBUTION

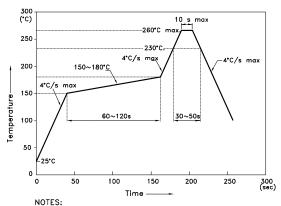
 SPEC NO: DSAB5347
 REV NO: V.18B
 DATE: SEP/26/2012
 PAGE: 3 OF 5

 APPROVED: WYNEC
 CHECKED: Allen Liu
 DRAWN: D.M.Su
 ERP: 1203000080

KP-1608SYCK

Reflow soldering is recommended and the soldering profile is shown below. Other soldering methods are not recommended as they might cause damage to the product.

Reflow Soldering Profile For Lead-free SMT Process.



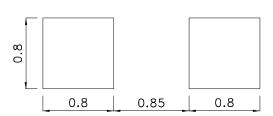
- NOTES:

 1.We recommend the reflow temperature 245°C(+/-5°C). The maximum soldering temperature should be limited to 260°C.

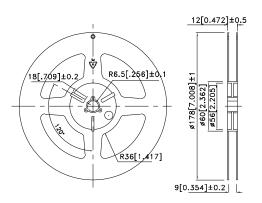
 2.Don't cause stress to the epoxy resin while it is exposed to high temperature.

 3.Number of reflow process shall be 2 times or less.

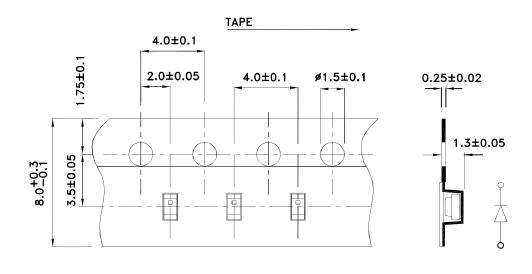
Recommended Soldering Pattern (Units: mm; Tolerance: ± 0.1)



Reel Dimension



Tape Dimensions (Units : mm)



SPEC NO: DSAB5347 APPROVED: WYNEC

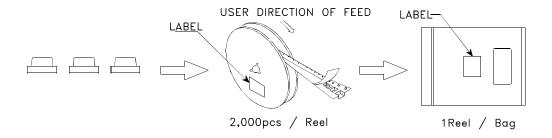
REV NO: V.18B CHECKED: Allen Liu

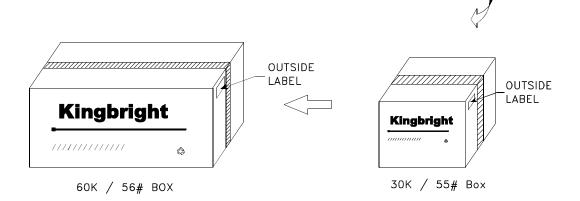
DATE: SEP/26/2012 DRAWN: D.M.Su

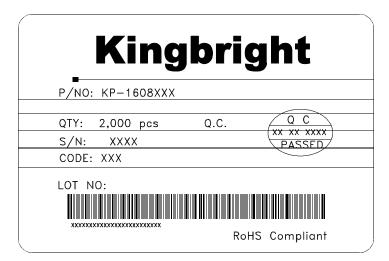
PAGE: 4 OF 5 ERP: 1203000080

PACKING & LABEL SPECIFICATIONS

KP-1608SYCK







Detailed application notes are listed on our website. http://www.kingbright.com/application_notes

SPEC NO: DSAB5347 APPROVED: WYNEC **REV NO: V.18B CHECKED: Allen Liu**

DATE: SEP/26/2012 DRAWN: D.M.Su

PAGE: 5 OF 5 ERP: 1203000080