

1.6x0.6mm RIGHT ANGLE SMD CHIP LED **LAMP**

Part Number: KPA-1606SECK

Super Bright Orange

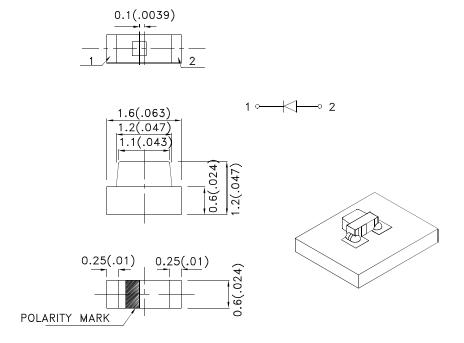
Features

- 1.6mmx0.6mm right angle SMT LED,1.2mm thickness.
- Low power consumption.
- Wide viewing angle.
- Ideal for backlight and indicator.
- Various colors and lens types available.
- Package :2000pcs / reel.
- Moisture sensitivity level : level 3.
- RoHS compliant.

Description

The Super Bright Orange device is made with AlGaInP (on GaAs substrate) light emitting diode chip.

Package Dimensions



- 1. All dimensions are in millimeters (inches).
- 2. Tolerance is $\pm 0.1(0.004")$ unless otherwise noted.
- The specifications, characteristics and technical data described in the datasheet are subject to change without prior notice.
 The device has a single mounting surface. The device must be mounted according to the specifications.





SPEC NO: DSAC2125 **REV NO: V.13A** DATE: DEC/04/2011 PAGE: 1 OF 5 APPROVED: WYNEC **CHECKED: Allen Liu** DRAWN: Y.H.Wu ERP: 1203000471

Selection Guide

Part No.	Part No. Dice Lens Type	lv (mcd) [2] @ 20mA		Viewing Angle [1]	
			Min.	Тур.	201/2
KPA-1606SECK	Super Bright Orange (AlGaInP)	Mater Clear	110	250	110°
		Water Clear	*80	*180	

Notes:

- $1. \theta 1/2$ is the angle from optical centerline where the luminous intensity is 1/2 of the optical peak value.

Electrical / Optical Characteristics at TA=25°C

Symbol	Parameter	Device	Тур.	Max.	Units	Test Conditions
λpeak	Peak Wavelength	Super Bright Orange	610		nm	IF=20mA
λD [1]	Dominant Wavelength	Super Bright Orange	601		nm	IF=20mA
Δλ1/2	Spectral Line Half-width	Super Bright Orange	29		nm	IF=20mA
С	Capacitance	Super Bright Orange	15		pF	VF=0V;f=1MHz
VF [2]	Forward Voltage	Super Bright Orange	2.1	2.5	V	IF=20mA
lr	Reverse Current	Super Bright Orange		10	uA	VR=5V

- 1.Wavelength: +/-1nm. 2.Forward Voltage: +/-0.1V. 3.Wavelength value is traceable to the CIE127-2007 compliant national standards.

Absolute Maximum Ratings at TA=25°C

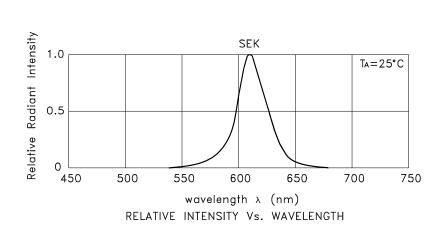
Parameter	Super Bright Orange	Units	
Power dissipation	75	mW	
DC Forward Current	30	mA	
Peak Forward Current [1]	195	mA	
Reverse Voltage	5	V	
Operating Temperature	-40°C To +85°C		
Storage Temperature	-40°C To +85°C		

Note:

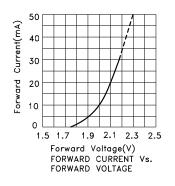
1. 1/10 Duty Cycle, 0.1ms Pulse Width.

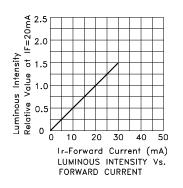
SPEC NO: DSAC2125 **REV NO: V.13A** DATE: DEC/04/2011 PAGE: 2 OF 5 APPROVED: WYNEC **CHECKED: Allen Liu** DRAWN: Y.H.Wu ERP: 1203000471

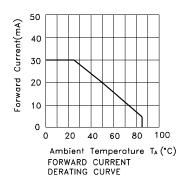
^{2.} Luminous intensity/ luminous Flux: +/-15%.
*Luminous intensity value is traceable to the CIE127-2007 compliant national standards.

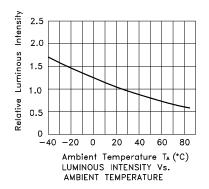


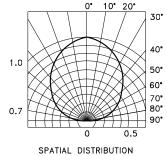
Super Bright Orange KPA-1606SECK











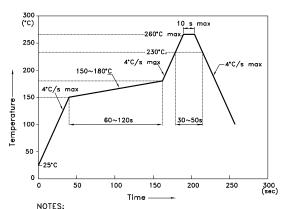
 SPEC NO: DSAC2125
 REV NO: V.13A
 DATE: DEC/04/2011
 PAGE: 3 OF 5

 APPROVED: WYNEC
 CHECKED: Allen Liu
 DRAWN: Y.H.Wu
 ERP: 1203000471

KPA-1606SECK

Reflow soldering is recommended and the soldering profile is shown below. Other soldering methods are not recommended as they might cause damage to the product.

Reflow Soldering Profile For Lead-free SMT Process.



- NOTES:

 1.We recommend the reflow temperature 245°C(+/-5°C). The maximum soldering temperature should be limited to 260°C.

 2.Don't cause stress to the epoxy resin while it is exposed to high temperature.

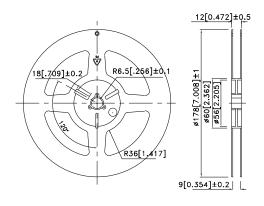
 3.Number of reflow process shall be 2 times or less.

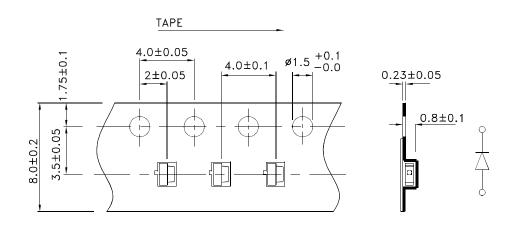
Recommended Soldering Pattern (Units: mm; Tolerance: ± 0.1)

0.9 0.9 1.6

Tape Dimensions (Units: mm)

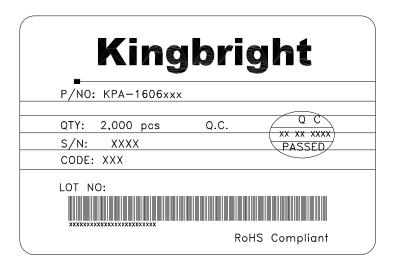
Reel Dimension





SPEC NO: DSAC2125 **REV NO: V.13A DATE: DEC/04/2011** PAGE: 4 OF 5 APPROVED: WYNEC **CHECKED: Allen Liu** DRAWN: Y.H.Wu ERP: 1203000471

PACKING & LABEL SPECIFICATIONS USER DIRECTION OF FEED LABEL 2,000pcs / Reel 1 Reel / Bag OUTSIDE LABEL Kingbright Kingbright



SPEC NO: DSAC2125
APPROVED: WYNEC

REV NO: V.13A CHECKED: Allen Liu

60K / 56# BOX

DATE: DEC/04/2011 DRAWN: Y.H.Wu

30K / 55# BOX

PAGE: 5 OF 5 ERP: 1203000471