Indoors

Battery Operated Decoration

Sitting Snowman LBA-52-001

Small Snowman LBA-52-002

Brown Owl LBA-52-003

Sitting Polarlite Bear LBA-52-004







Operating instructions

Intended use

The product is battery-operated and intended for use as indoor decoration (batteries not included).

For safety and approval purposes (CE), you must not rebuild and/ or modify this product. If you use the product for purposes other than those described above, the product may be damaged. In addition, improper use can cause hazards such as short circuiting, fire, electric shock etc. Read the instructions carefully and keep them. Make this product available to third parties only together with its operating instructions.

This product complies with the statutory national and European requirements. All company names and product names are trademarks of their respective owners. All rights reserved.

Delivery content

- · Battery operated decoration
- · Operating instructions

Safety instructions

Read the operating instructions carefully and especially observe the safety information. If you do not follow the safety instructions and information on proper handling in this manual, we assume no liability for any resulting personal injury or damage to property. Such cases will invalidate the warranty/guarantee.



a) Persons / Product

- The device is not a toy. Keep it out of the reach of children and pets.
- Do not leave packaging material lying around carelessly. These may become dangerous playing material for children.
- Always check the product for damages before use. Should you discover any damage, cease use of the product.
- Protect the product from extreme temperatures, direct sunlight, strong jolts, high humidity, moisture, flammable gases, vapours and solvents.
- Do not place the product under any mechanical stress.
- If it is no longer possible to operate the product safely, take it out of operation and protect it from any accidental use. Safe operation can no longer be guaranteed if the product:
- is visibly damaged,
- is no longer working properly,
- has been stored for extended periods in poor ambient conditions or
- has been subjected to any serious transport-related stresses.
- Please handle the product carefully. Jolts, impacts or a fall even from a low height can damage the product.
- The lights become hot during operation. Keep the product away from highly combustible materials while operating.
- This product is designed to be used indoors only.
- · Attention, LED light:
- Do not look directly into the LED light!
- Do not look into the beam directly or with optical instruments!

b) Batteries

- Correct polarity must be observed while inserting the batteries.
- Remove the batteries if you are not using the product for a long period of time to prevent damage due to leaks. Leaking or damaged batteries might cause acid burns when in contact with skin, therefore use suitable protective gloves to handle corrupted batteries.
- Batteries must be kept out of reach of children. Do not leave batteries lying around, as there is risk, that children or pets swallow them.
- All batteries should be replaced at the same time. Mixing old and new batteries can cause the batteries to leak and the product to be damaged.
- Batteries must not be dismantled, short-circuited or thrown into fire. Never recharge non-rechargeable batteries. There is a risk of explosion!

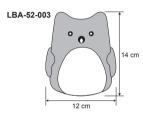
c) Miscellaneous


- Maintenance, modifications and repairs are to be performed exclusively by an expert or at a qualified shop.
- If you have questions which remain unanswered by these operating instructions, contact our technical support service or other technical personnel.

Product overview



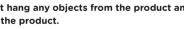






Operation

The product must not be used in or under water. Do not operate the product if it is still in its packaging. Do not hang any objects from the product and do not cover the product.





The LEDs are neither dimmable nor replaceable.

Remove the product from the packaging.

- 2. Use a small Phillips screwdriver to loosen the screw on the battery compartment and remove the lid.
- 3. Insert new batteries. We recommend using high quality batteries. Observe the correct polarity ("+" = positive, "-" = negative), as stated inside the battery compartment.
- 4. Reattach the cover and retighten the screw.
- 5. Place the product on a dry, horizontal surface, e.g. a table, window ledge, etc.
- 6. Use the ON/OFF switch to turn the product on/off.
- 7. Turn off the product and remove the batteries for extended periods of disuse.



Replace the batteries when the LEDs no longer light up.

Maintenance and cleaning

- The product is maintenance-free, except for any change of batteries and occasional cleaning.
- Switch the product off before cleaning and let the LEDs cool down sufficiently.
- To clean, use a clean, dry, lint-free cloth. For stubborn dirt, slightly dampen the cloth with water. Allow the product to dry completely before continued use.

Disposal

a) Product



Electronic devices are recyclable waste and must not be disposed of in the household waste. At the end of its service life, dispose of the product according to the relevant statutory regulations.

Remove any inserted batteries and dispose of them separately from the product.

b) Batteries



You as the end user are required by law (Battery Ordinance) to return all used batteries. Disposing of them in the household waste is prohibited.

Contaminated batteries are labelled with this symbol to indicate that disposal in the domestic waste is forbidden. The designations for the heavy metals involved are: Cd = Cadmium, Hg = Mercury, Pb = Lead (name on batteries, e.g. below the trash icon on the

Used batteries can be returned to collection points in your municipality, our stores or wherever batteries are sold.

You thus fulfil your statutory obligations and contribute to the protection of the environment.

Technical data

Item No.	LBA-52-002	LBA-50-003	
Operating voltage	3 x 1.5 V/DC batteries, type AAA		
Power consumption	max. 0.48W		
Number of lights	10		
Luminous colour	Cool White		
Operating conditions	-20 to +60 °C / 20 - 80 % RH		
Storage conditions	-20 to +60 °C / 20 - 80 % RH		
Weight	190 g	165 g	

Item No.	LBA-52-001	LBA-52-004	
Operating voltage	3 x 1.5 V/DC batteries, type AA		
Power consumption	max. 0.96 W		
Number of lights	20		
Luminous colour	Cool White		
Operating conditions	-20 to +60 °C / 20 - 80 % RH		
Storage conditions	-20 to +60 °C / 20 - 80 % RH		
Weight	480 g	725 g	

These operating instructions are published by CEI Conrad Electronic International (HK) Limited, 18th Floor, Tower 2 Nina Tower, No. 8 Yeung Uk Road, Tsuen Wan, New Territories, Hong Kong, All rights including translation reserved. Reproduction by any method, e.g. photocopy, microfilming, or the capture in electronic data processing systems require the prior written approval by the editor. Reprinting, also in part, is prohibited. The operating instructions reflect the current technical specifications at time of print.

© Copyright 2014 by CEI Conrad Electronic International (HK) Limited

distributed by Conrad Electronic SE, Klaus-Conrad-Str 1 D-92240 Hirschau