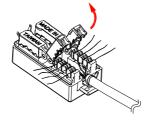
Assembly Instruction Manual

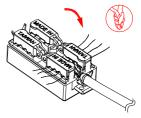
Step 1

Step 2

Step 3







Strip the PVC Jacket in 30mm

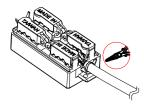
Open up tooless caps and arrange the conductors into IDC according to the color code label. Fold screen and ground around the cable and touches cable holder.

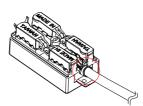
Press the caps down after conductors are in position.
Cut off the remaining conductors.

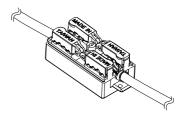
Step 4











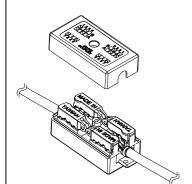
Crimp the cable holder, cut the remaining screen and ground.

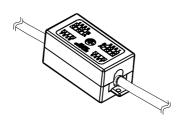
Cable covered with cable holder

Do the same for another side.

Step 7

Step 8





Cover up with Inline Coupler Tooless Cap and screw them together.

Done