

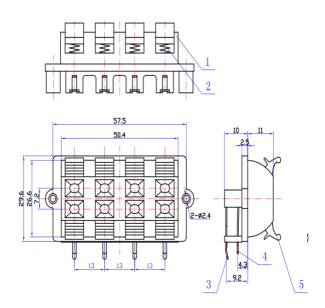


Datasheet

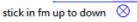
Item no. 1570036

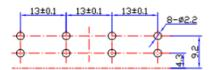
V1_09052018_01_en

Push Terminal with Base



PCB printed suggested hole diameter and the distance between each hole





Installation suggested hole diametter and Dimension



 $This is a publication by Conrad Electronic SE, Klaus-Conrad-Str. 1, D-92240\ Hirschau\ (www.conrad.com).$



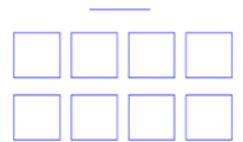
Distributed by Conrad Electronic SE • Klaus-Conrad-Str. 1 • D-92240 Hirschau

Datasheet

Item no. 1570036

V1_09052018_01_en

Color arrangement



Technical requirements:

$$6 \pm 0.2$$

 $6 \sim 20 \pm 0.3$
 $>20 \pm 0.4$

5	Button	8	ABS	-
4	contact strip(short)	4	H62 brass strip	CuSn
3	contact strip(long)	4	H62 brass strip	CuSn
2	pressure spring	8	carbon spring steel wire	Zn
1	base	1	ABS	-
NO.	NAME	AMOUNT	material	Carbon coating