

TECHNOLOGY DATA SHEET & SPECIFICATIONS

MODEL: 2534B2D-KHA-A

Features

'High efficiency

Low Power consumption

General purpose leads

Selected minimum intensities

'Available on tape and reel

'Pb free



The series is specially designed for applications requiring higher brightness

The LED lamps are available with different colors, intensities, epoxy colors, etc

Superior performance in outdoor environment

Usage Notes:

The ultra bright LED is an electrostatic insensitive device, so static electricity and surge will damage the LED. It is required to wear a wrist-band when handling the LED. All device, equipment, machinery, desk and ground must be properly grounded

When using LED, it must use a protective resistor in series with DC current about 20mA


Applications

Status indicators

'Commercial use

Advertising Signs

Back lighting





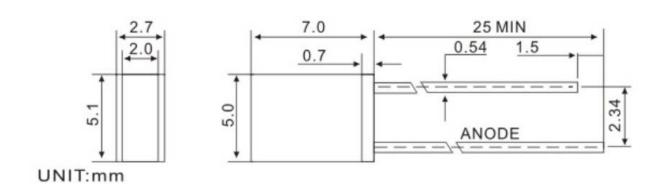
TECHNOLOGY DATA SHEET & SPECIFICATIONS

MODEL: <u>2534B2D-KHA-A</u>

Device Selection Guide

| LED Part No. | Cł | nip | | |
|---------------|----------|---------------|------------|--|
| | Material | Emitted Color | Lens Color | |
| 2534B2D-KHA-A | InGaN | Blue | Diffused | |

Package Dimensions



Notes:

Other dimensions are in millimeters, tolerance is 0.25mm except being specified.

'Protruded resin under flange is 1.5mm Max LED.

Bare copper alloy is exposed at tie-bar portion after cutting.



TECHNOLOGY DATA SHEET & SPECIFICATIONS

MODEL: <u>2534B2D-KHA-A</u>

Electro-Optical Characteristics (Ta=25□)

| Parameter | Symbol | Min. | Тур. | Max. | Unit | Test Condition |
|--------------------------|----------------|------|------|------|------|----------------|
| Luminous Intensity | lv | 100 | | 150 | mcd | IF=20mA(Note1) |
| Viewing Angle | 201/2 | | 120 | | Deg | (Note 2) |
| Peak Emission Wavelength | λр | 460 | | 470 | nm | IF=20mA |
| Spectral Line Half-Width | Δλ | 25 | 30 | 35 | nm | IF=20mA |
| Forward Voltage | V _F | 2.9 | | 3.3 | V | IF=20mA |
| Reverse Current | I _R | | | 10 | μΑ | VR=5V |

Note:

- 1. Luminous intensity is measured with a light sensor and filter combination that approximates the CIE eye-response curve.
- 2. θ 1/2 is the off-axis angle at which the luminous intensity is half the axial luminous intensity.



0.0 ^L 400

HUIYUAN OPTO-ELECTRONIC CO.,LTD.

TECHNOLOGY DATA SHEET & SPECIFICATIONS

600

MODEL: 2534B2D-KHA-A

Typical Electro-Optical Characteristics Curves

Relative Intensity VS. Wavelength

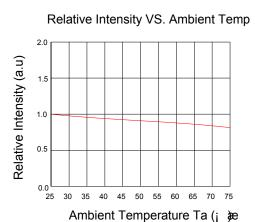
1.0

(n°)
0.8

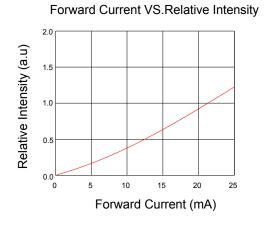
0.6

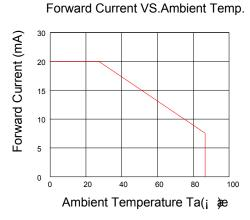
0.4

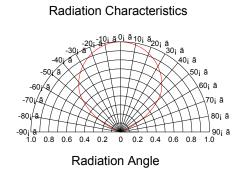
0.2



Wavelength (nm)









TECHNOLOGY DATA SHEET & SPECIFICATIONS

MODEL: <u>2534B2D-KHA-A</u>

Notes

- 1. Above specification may be changed without notice. HYLED will reserve authority on material change for above specification.
- 2. When using this product, please observe the absolute maximum ratings and the instructions for using outlined in these specification sheets. HYLED assumes no responsibility for any damage resulting from use of the product which does not comply with the absolute maximum ratings and the instructions included in these specification sheets.
- These specification sheets include materials protected under copyright of HYLED corporation. Please don't reproduce or cause anyone to reproduce them without HYLED's consent.