



(€





Model Number

OBD1400-R200-2EP-IO-V1

Diffuse mode sensor with 4-pin, M12 x 1 connector

Features

- Medium design with versatile mounting options
- Extended temperature range -40°C ... 60°C
- High degree of protection IP69K
- IO-link interface for service and process data

Product information

The optical sensors in the series are the first devices to offer an end-to-end solution in a medium-sized standard design—from the thru-beam sensor through to the measuring distance sensor. As a result of this design, the sensors are able to perform practically all standard automation tasks.

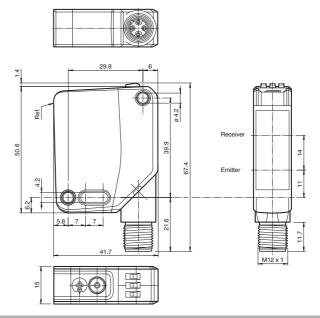
The entire series enables sensors to communicate via IO-Link.

The DuraBeam laser sensors are durable and can be used in the same way as a standard sensor.

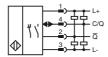
Multi Pixel Technology (MPT) ensures that the standard sensors are flexible and

can be adapted to the application environment.

Dimensions



Electrical connection



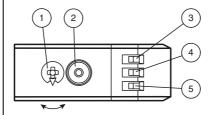
Pinout

Wire colors in accordance with EN 60947-5-2



	BN	(brown
2	WH	(white)
3	BU	(blue)
1	BK	(black)

Indicators/operating means



1	Sensitivity adjustment	
2	Light-on / dark-on changeover switch	
3	Operating indicator / dark on	GN
4	Signal indicator	YE
5	Operating indicator / light on	GN

Technical data General specifications Detection range 2 ... 1400 mm 100 ... 200 mm Detection range min. Detection range max. 2 ... 1400 mm 200 ... 1400 mm Adjustment range standard white, 100 mm x 100 mm Reference target Light source Light type modulated visible red light LED risk group labelling exempt group Diameter of the light spot approx. 50 mm at a distance of 1400 mm Angle of divergence EN 60947-5-2: 60000 Lux Ambient light limit Functional safety related parameters 724 a MTTF_d Mission Time (T_M) 20 a 0 % Diagnostic Coverage (DC) Indicators/operating means Operation indicator LED green: constantly on - power on flashing (4Hz) - short circuit flashing with short break (1 Hz) - IO-Link mode Function indicator LED yellow: constantly on - object detected constantly off - object not detected Control elements Light-on/dark-on changeover switch Sensing range adjuster Control elements **Electrical specifications** Operating voltage U_B 10 ... 30 V DC Ripple max. 10 % No-load supply current I_0 < 18 mA at 24 V Operating voltage Protection class Interface Interface type IO-Link (via C/Q = pin 4) Identification and diagnosis Device profile Smart Sensor type 2.4 COM 2 (38.4 kBaud) Transfer rate IO-Link Revision 1.1 Min. cycle time 2.3 ms Process data witdh Process data input 1 Bit Process data output 2 Bit SIO mode support 0x111101 (1118465) Device ID Compatible master port type Output Switching type The switching type of the sensor is adjustable. The default setting is: C/Q - Pin4: NPN normally open / light-on, PNP normally closed / dark-on, IO-Link /Q - Pin2: NPN normally closed / dark-on, PNP normally open / 2 push-pull (4 in 1)outputs, short-circuit protected, reverse polarity protected, overvoltage protected Signal output max. 30 V DC Switching voltage max. 100 mA . resistive load Switching current Usage category DC-12 and DC-13 < 1.5 V DC Voltage drop U_{d} 1000 Hz Switching frequency 0.5 ms Response time Conformity Communication interface IEC 61131-9 Product standard EN 60947-5-2 **Ambient conditions** Ambient temperature -40 ... 60 °C (-40 ... 140 °F) Storage temperature -40 ... 70 °C (-40 ... 158 °F) **Mechanical specifications** 15 mm Housing width Housing height 50.6 mm Housing depth 41.7 mm IP67 / IP69 / IP69K Degree of protection Connection 4-pin, M12 x 1 connector, 90° rotatable Material Housing PC (Polycarbonate) Optical face **PMMA** Mass approx. 37 g Approvals and certificates

Accessories

IO-Link-Master02-USB

IO-Link master, supply via USB port or separate power supply, LED indicators, M12 plug for sensor connection

V1-G-2M-PUR

Female cordset, M12, 4-pin, PUR cable

V1-W-2M-PUR

Female cordset, M12, 4-pin, PUR cable

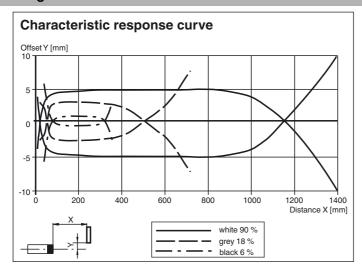
Other suitable accessories can be found at www.pepperl-fuchs.com

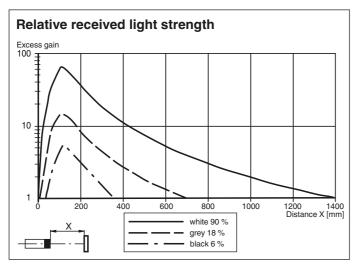


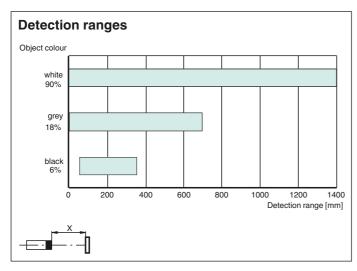
UL approval
CCC approval

E87056 , cULus Listed , class 2 power supply , type rating 1 CCC approval / marking not required for products rated ≤36 V

Curves/Diagrams







Functions and Operation

To unlock the adjustment functions turn the sensing range /sensitivity adjuster for more than 180 degrees.

Sensing Range / Sensitivity

Turn sensing range / sensitivity adjuster clockwise to increase sensing range / sensitivity.

Turn sensing range / sensitivity adjuster counter clockwise to decrease sensing range / sensitivity.

If the end of the adjustment range is reached, the signal indicator starts flashing with 8 Hz.

Light-on / Dark-on Configuration

Press the light-on / dark-on changeover switch for more than 1 second (less than 4 seconds). The light-on / dark-on mode changes and the operating indicators are activated accordingly.

If you press the light-on / dark-on changeover switch for more than 4 seconds, the light-on /dark-on mode changes back to the original setting. On release of the light-on / dark-on changeover switch the current state is activated.

Restore Factory Settings

Press the light-on / dark-on changeover switch for more than 10 seconds (less than 30 seconds) until all LEDs turn off. On release of the light-on / dark-on changeover switch the signal indicator turns on. After 5 seconds the sensor resumes operation with factory default settings.

After 5 minutes of inactivity the sensing range / sensitivity adjustment is locked. In order to reactivate the sensing range / sensitivity adjustment, turn the sensing range /sensitivity adjuster for more than 180 degrees.

PEPPERL+FUCHS