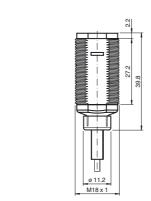
1 22 13

#### Dimensions







# **Model Number**

C

CE

### GLV18-6/115/120

Retroreflective sensor with 2 m fixed cable

#### **Features**

- Efficient Line in a short M18 plastic ٠ housing for standard applications
- Very high detection range ٠
- 4 LEDs indicator for 360° visibility ٠
- Optimized potentiometer design for a • clear control button layout in the application
- Version with front optical face
- DC voltage version ٠

# **Product information**

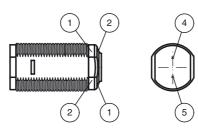
The GLV/GLK18 series sensors help improve the efficiency of machines and systems. The design of the M18 plastic housing, the connection technology, and sensor properties are highly standardized. Concentrating on the key sensor requirements has produced a robust and reliable product series for DC and AC/DC voltage systems without any overengineering. The mounting set included in the scope of delivery and the optimized potentiometer design ensure fast assembly and easy configuration.

Option: /120 ΒN +UB WH ā ΒU 0 V ВΚ C

**Electrical connection** 

$$O = Light or$$
  
 $\bullet = Dark on$ 

### Indicators/operating means



1	Operating display	green
2	Signal display	yellow
4	Emitter	•
5	Receiver	

Subject to modifications without notice Pepperl+Fuchs Group www.pepperl-fuchs.com

USA: +1 330 486 0001 fa-info@us.pepperl-fuchs.com

Germany: +49 621 776-4411 fa-info@pepperl-fuchs.com

Copyright Pepperl+Fuchs Singapore: +65 6779 9091 fa-info@sg.pepperl-fuchs.com



1

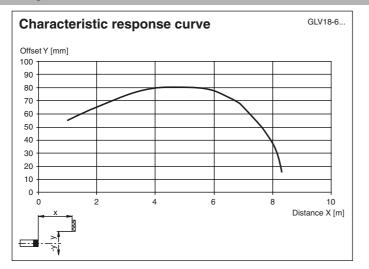
Technical data			Accessories
General specifications			CPZ18B03
Effective detection range		0 6.5 m	Mounting Bracket with swivel nut
Reflector distance		0.05 6.5 m	Mounting Dracket with Switch hat
Threshold detection range		8 m	BF 18
Reference target		reflector C110-2	Mounting flange, 18 mm
Light source		LED	
Light type		modulated visible red light , 640 nm	BF 18-F
Diameter of the light spot		approx. 300 mm at 8 m	Mounting flange with dead stop, 18 mm
Angle of divergence		approx. 2 °	BF 5-30
Optical face		frontal	
Ambient light limit		30000 Lux	Universal mounting bracket for cylindrical
Functional safety related part	rameters		sensors with a diameter of 5 30 mm
MTTF <sub>d</sub>		920 a	Other suitable accessories can be found at
Mission Time (T <sub>M</sub> )		20 a	www.pepperl-fuchs.com
Diagnostic Coverage (DC)		0 %	
Indicators/operating means			
Operating display		LED green, statically lit Power on	
Function display		LED yellow: lights up when receiving the light beam ; flashes when falling short of the stability control; OFF when light beam is interrupted	
Electrical specifications			
Operating voltage	U <sub>B</sub>	10 30 V DC	
No-load supply current	I <sub>0</sub>	< 20 mA	
Output	Ū		
Switching type		light/dark on	
Signal output		2 PNP, complementary, short-circuit protected, open collectors	
Switching voltage		max. 30 V DC	
Switching current		max. 100 mA	
Voltage drop	U <sub>d</sub>	≤ 1.5 V DC	
Switching frequency	f	500 Hz	
Response time		≤ 1 ms	
Ambient conditions			
Ambient temperature		-25 60 °C (-13 140 °F)	
Storage temperature		-40 70 °C (-40 158 °F)	
Mechanical specifications			
Protection degree		IP67	
Connection		2 m fixed cable	
Material			
Housing		PC	
Optical face		РММА	
Cable		PVC	
Mass		approx. 75 g	
Compliance with standards ves	and directi		
Standard conformity			
Product standard		EN 60947-5-2:2007 IEC 60947-5-2:2007	
Approvals and certificates			
Protection class		II, rated insulation voltage $\leq$ 250 V AC with pollution degree 1-2 according to IEC 60664-1	
UL approval		cULus Listed, Class 2 Power Source	
CCC approval		Products with a maximum operating voltage of ≤36 V do not bear a CCC marking because they do not require approval.	

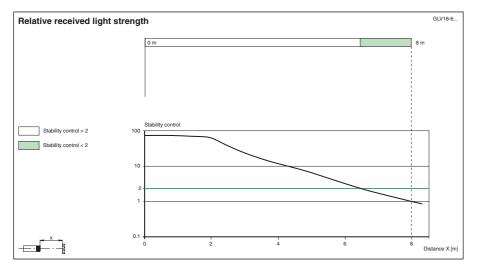
21 776-4411 Singa

Copyright Pepperl+Fuchs Singapore: +65 6779 9091 fa-info@sg.pepperl-fuchs.com



## **Curves/Diagrams**





Release date: 2013-01-09 08:57 Date of issue: 2013-01-23 188556\_eng.xml

Subject to modifications without notice

Pepperl+Fuchs Group US/ www.pepperl-fuchs.com fa-info@

