











## **Model Number**

#### OBR12M-R100-2EP-IO-L

Laser retroreflective sensor with fixed cable

## **Features**

- Miniature design with versatile mounting options
- DuraBeam Laser Sensors durable and employable like an LED
- Extended temperature range -40°C ... 60°C
- · High degree of protection IP69K
- IO-link interface for service and process data

## **Product information**

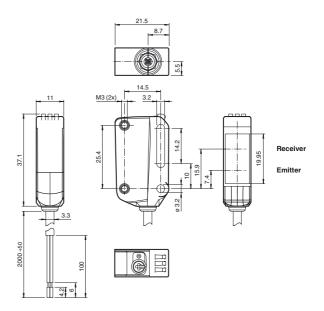
The R100 series miniature optical sensors are the first devices of their kind to offer an end-to-end solution in a small single standard design — from thru-beam sensor through to a distance measurement device. As a result of this design, the sensors are able to perform practically all standard automation tasks.

The entire series enables sensors to communicate via IO-Link.

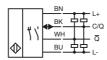
The DuraBeam laser sensors are durable and can be used in the same way as a standard sensor.

The use of Multi Pixel Technology gives the standard sensors a high level of flexibility and enables them to adapt more effectively to their operating environment.

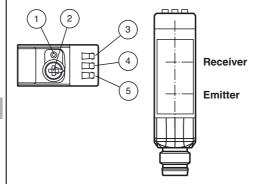
## **Dimensions**



## **Electrical connection**



## Indicators/operating means



- 1 Light-on/Dark-on changeover switch
- 2 Sensitivity adjuster
- 3 Operating indicator / dark on
- 4 Signal indicator
- 5 Operating indicator / light on

www.pepperl-fuchs.com

### **Technical data**

General specifications	
------------------------	--

Effective detection range 0 ... 12 m 0.2 ... 12 m Reflector distance Threshold detection range 15 m H50 reflector Reference target Light source laser diode

Light type modulated visible red light

Polarization filter

Laser nominal ratings

LASER LIGHT, DO NOT STARE INTO BEAM

Laser class Wave length

Beam divergence > 5 mrad d63 < 2 mm in the range of 250 mm ... 750 mm

Pulse length 1.6 µs Repetition rate max 17 6 kHz max. pulse energy 9.6 nJ

Diameter of the light spot approx. 30 mm at a distance of 12 m

Angle of divergence approx. 0.3 Ambient light limit EN 60947-5-2

Functional safety related parameters

672 a  $MTTF_d$ Mission Time (T<sub>M</sub>) 20 a Diagnostic Coverage (DC) 0 %

Indicators/operating means

Operation indicator LED green:

constantly on - power on flashing (4Hz) - short circuit

flashing with short break (1 Hz) - IO-Link mode

Function indicator Yellow LED

Permanently lit - light path clear Permanently off - object detected

Flashing (4 Hz) - insufficient operating reserve

Control elements Light-on/dark-on changeover switch

sensitivity adjustment Control elements

Parameterization indicator IO link communication: green LED goes out briefly (1 Hz)

Electrical specifications

Operating voltage  $U_{\mathsf{B}}$ 10 ... 30 V DC Ripple max 10 %

No-load supply current I<sub>0</sub> < 20 mA at 24 V supply voltage

Protection class

Interface

Interface type IO-Link (via C/Q = pin 4) Transfer rate COM 2 (38.4 kBaud)

1.1 **IO-Link Revision** 2.3 ms Min. cycle time

Process data witdh Process data input 2 Bit

Process data output 2 Bit

SIO mode support 0x110202 (1114626) Device ID

Compatible master port type

Output

Switching type The switching type of the sensor is adjustable. The default

settina is

C/Q - BK: NPN normally open / dark-on, PNP normally closed / light-on, IO-Link

/Q - WH: NPN normally closed / light-on, PNP normally open /

2000 Hz

2 push-pull (4 in 1)outputs, short-circuit protected, reverse Signal output

polarity protected, overvoltage protected

Switching voltage max. 30 V DC

Switching current max. 100 mA, resistive load

DC-12 and DC-13 Usage category ≤ 1.5 V DC Voltage drop

Switching frequency  $250 \, \mu s$ Response time

Conformity

IEC 61131-9 Communication interface FN 60947-5-2 Product standard Laser safety EN 60825-1:2014

**Ambient conditions** 

Ambient temperature

-40 ... 60 °C (-40 ... 140 °F) , fixed cable -25 ... 60 °C (-13 ... 140 °F) , movable cable not appropriate for

conveyor chains

Storage temperature -40 ... 70 °C (-40 ... 158 °F)

**Mechanical specifications** 

Housing width 11 mm Laserlabel



#### CLASS 1 LASER PRODUCT

IEC 60825-1: 2007 certified. Complies with 21 CFR 1040.10 and 1040.11 except for deviations pursuant to Laser Notice No. 50. dated June 24, 2007

# CLASS 1 LASER PRODUCT

IEC 60825-1: 2007 certified. Complies with 21 CFR 1040.10 and 1040.11 except for deviations pursuant to Laser Notice No. 50, dated June 24, 2007

#### **Accessories**

#### IO-Link-Master02-USB

IO-Link master, supply via USB port or separate power supply, LED indicators, M12 plug for sensor connection

#### OMH-R10X-01

Mounting bracket

## OMH-R10X-02

Mounting bracket

#### OMH-R10X-04

Mounting bracket

## OMH-R10X-10

Mounting bracket

## OMH-ML100-03

Mounting aid for round steel ø 12 mm or sheet 1.5 mm ... 3 mm

#### OMH-ML100-031

Mounting aid for round steel ø 10 ... 14 mm or sheet 1 mm ... 5 mm

#### RFF-MH82

Reflector with Micro-structure, rectangular 82 mm x 60 mm, mounting holes

#### REF-MH20

Reflector with Micro-structure, rectangular 32 mm x 20 mm, mounting holes

### REF-MVR10

Reflector with Micro-structure, rectangular 60 mm x 19 mm, mounting holes

#### RFF-MH50

Reflector with Micro-structure, rectangular 50.9 mm x 50.9 mm, mounting holes, fixing strap

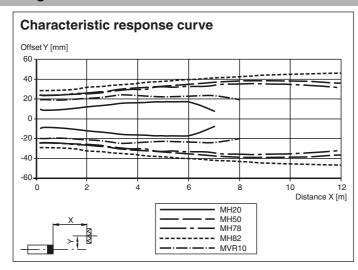
PEPPERL+FUCHS

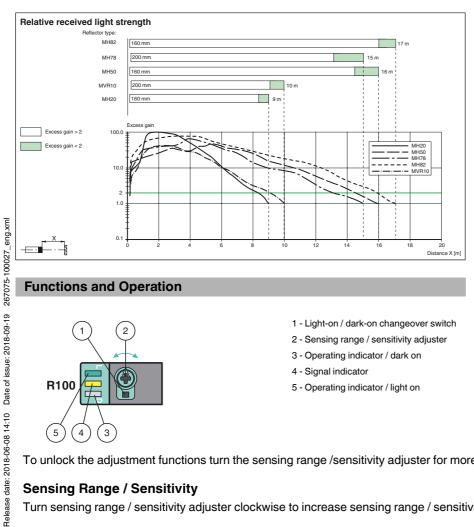


267075-100027\_

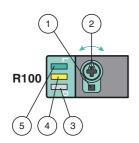
Housing height	37.1 mm
Housing depth	21.5 mm
Degree of protection	IP67 / IP69 / IP69K
Connection	2 m fixed cable
Material	
Housing	PC (Polycarbonate)
Optical face	PMMA
Mass	approx. 36 g
Cable length	2 m
Approvals and certificates	
UL approval	E87056, cULus Listed, class 2 power supply, type rating 1
FDA approval	IEC 60825-1:2007 Complies with 21 CFR 1040.10 and 1040.11 except for deviations pursuant to Laser Notice No. 50, dated June 24, 2007

# **Curves/Diagrams**





# **Functions and Operation**



- 1 Light-on / dark-on changeover switch
- 2 Sensing range / sensitivity adjuster
- 3 Operating indicator / dark on
- 4 Signal indicator
- 5 Operating indicator / light on

To unlock the adjustment functions turn the sensing range /sensitivity adjuster for more than 180 degrees.

# **Sensing Range / Sensitivity**

Turn sensing range / sensitivity adjuster clockwise to increase sensing range / sensitivity.

Turn sensing range / sensitivity adjuster counter clockwise to decrease sensing range / sensitivity.

If the end of the adjustment range is reached, the signal indicator starts flashing with 8 Hz.

## **Light-on / Dark-on Configuration**

Press the light-on / dark-on changeover switch for more than 1 second (less than 4 seconds). The light-on / dark-on mode changes and the operating indicators are activated accordingly.

If you press the light-on / dark-on changeover switch for more than 4 seconds, the light-on /dark-on mode changes back to the original setting. On release of the light-on / dark-on changeover switch the current state is activated.

## **Restore Factory Settings**

Press the light-on / dark-on changeover switch for more than 10 seconds (less than 30 seconds) until all LEDs turn off. On release of the light-on / dark-on changeover switch the signal indicator turns on. After 5 seconds the sensor resumes operation with factory default settings.

After 5 minutes of inactivity the sensing range / sensitivity adjustment is locked. In order to reactivate the sensing range / sensitivity adjustment, turn the sensing range /sensitivity adjuster for more than 180 degrees.

PEPPERL+FUCHS