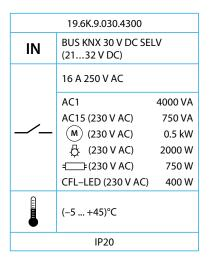
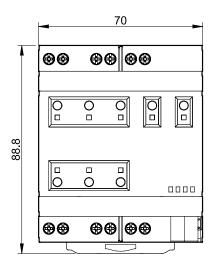
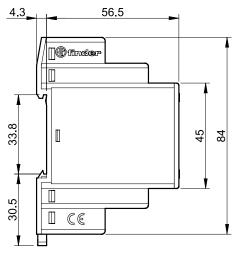


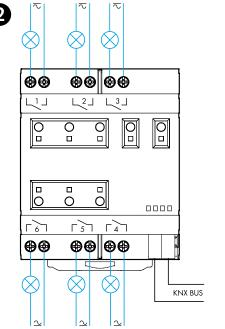
19.6K















19.6K.9.030.4300 KNX SWITCHING ACTUATOR - 6 CHANNEL

1 FRONT VIEW

- 1a Supply voltage via KNX bus
- 1b PROG: Press button to enter the program mode (red LED ON)
- 1c TEST: Press the button for 3 seconds to enable the output control area 1d (yellow LED flashes). Pressing TEST button again will disable the output control area 1d (yellow LED turns OFF)
- 1d Output control area (for manual control). Once enabled through TEST push button 1c, pressing the appropriate output push button 1f will change the output's current state (ON -> OFF, or OFF -> ON).
- 1e LED status of each output contact: green LED ON = contact closed
- 1f Output push button



PRODUCT FEATURES

- Bistable relay ENEC approved (Maximum peak current 120 A max 5 ms)
- 6 outputs individually configurable as NO or NC
- LED status indicator for each output
- Time functions (ON, OFF, Blink, Staircase)
- Independent logic and analog functions for each output (AND, OR, XOR, THRESHOLD, WINDOW)
- Scenario Management
- Current absorption <15 mA

NOTE

- The product shall not be used for safety functions
- Environmental class according to EN 50491-2: Weather protected in uncontrolled conditions, temperature –25…+55°C
- Verify the correct address of the device and the setting parameters via ETS software
- EN 60950-1 / EN 50491

ATTENTION

After connection to a powered KNX bus, allow for an 18 second start-up time.

During this time sufficient energy to operate the relay is being accumulated, and no command will be executed.

