


Solutions for energy sub-metering.





Sub-metering is used to determine where, how and how much energy is consumed, providing the information needed to undertake corrective actions to improve energy efficiency and avoid inefficient consumption by the loads connected to an installation. They are the ideal solution for multi-user installations where costs have to be charged individually, where the end user or tenant has to pay the cost of their energy consumption.

There are a wide variety of installations where an energy meter is required, and so we present the CEM family of meters, which offer both direct and indirect measurement models for single-phase and three-phase installations. These meters are MID certified, ensuring the accuracy and safety of the energy measurement, for those installations that are used to invoice users based on their energy consumption.

# Solutions for energy sub-metering



### How is each user billed for the electricity used?

The CEM series meters are intended for DIN-rail installation and are designed to read electrical energy, reporting consumption in order to manage industrial or commercial installations, production lines and service rentals.

In order to monetize the energy consumed by each user, invoicing meters have to be installed that can report the exact amount of energy consumed, either by checking the consumption information shown on the display or via RS-485 communications that can send the information to management and billing software using the Modbus protocol.

### Types of Certification

Invoicing meters have to comply with IEC 62053-21 (Class 1 for active energy) internationally or, in Europe, with the MID certification by means of the EN 50470 (Class B for active energy) standard. The MID certification includes the IEC 62052-11, IEC 62053-21 and IEC 62053-23 standards, making it the most suitable option for any type of installation.



The MID certification is essential for those meters used to invoice energy use, as they ensure the reliability of the consumption logs used to bill the end user.









CEM-C5

CEM-C6

CEM-C21



CEM-C31

Single-phase electricity meter Single-phase electricity meter

Three-phase electricity meter

Three-phase electricity meter

## CEM single-phase meters





#### CEM-C5

Single-phase, direct measurement meter

#### Characteristics

- > Direct measurement up to 50 A
- > Class 1 in active energy IEC 62053-21
- Self-powered measurement
- > Direct replacement of mechanical meters









2 quadrants

S

1 module DIN rail

e Sea

Impulse output



#### CEM-C6

Single-phase, direct measurement meter

#### Characteristics

- > Direct measurement up to 100 A
- > Class B/1 in active energy EN 50470/IEC 62053-21
- > Class 2 in reactive energy IEC 62053-23
- > Built-in network analyzer



4 quadrants







1 module

DIN rail

Sealable

RS-485



#### The most reliable measurement

The entire range of CEM meters features an antifraud system, using sealable covers, to prevent tampering with the wiring in any meter.

#### References

Reference number	Model	Certification	Voltage measurement	Current measurement	RS-485 (Modbus RTU)	Pulse output
Q25112.	CEM-C5	IEC	1x230V	50A	-	1
Q26112.	CEM-C6	IEC	1x230V	100A	<b>√</b>	-
Q26115.	CEM-C6-MID	MID	1x230V	100A	✓	-

### CEM three-phase meters





#### CEM-C21

Three-phase, direct measurement meter

#### Characteristics

- > Direct measurement up to 65 A
- 3 x 127/220... 3 x 230/400 V
- Class B/1 in active energy EN 50470/IEC 62053-21
- Class 2 in reactive energy IEC 62053-23
- Built-in network analyzer
- Energy cost measurement, CO<sub>2</sub> emissions
- ecord of operating hours for preventive maintenance.



DIN rail





Sealable

RS-485



#### CEM-C31

Three-phase, direct measurement meter

#### Characteristics

- > Direct measurement .../5 A
- 3 x 127/220... 3 x 230/400 V
- Class B/1 in active energy EN 50470/IEC 62053-21
- > Class 2 in reactive energy IEC 62053-23
- Built-in network analyzer
- Energy cost measurement, CO<sub>2</sub> emissions
- Record of operating hours for preventive maintenance.











RS-485







#### 2 quadrants

Only the energy consumed by the installation is recorded.





#### Absolute Measure (ABS)

They record the absolute value of the energy, adding the total energy consumed and energy generated and showing it as a single value.





#### 4 quadrants

Records both the energy consumed and generated in two independent logs.

#### References

Reference number	Model	Certification	Voltage measurement	Direct measurement	Indirect measurement	RS-485 (Modbus RTU)	Digital Input	Pulse output
Q22411.	CEM-C21-T1	IEC	_ 3 x 127/2203 x 230/400 V	65 A	-	-	-	1
Q22421.	CEM-C21-485-T1					$\checkmark$	-	1
Q22431.	CEM-C21-485-DS					<b>√</b>	1	-
Q22412.	CEM-C21-T1-MID	MID				-	-	1
Q22422.	CEM-C21-485-T1-MID					<b>√</b>	-	1
Q22432.	CEM-C21-485-DS-MID					<b>√</b>	1	-
Q23511.	CEM-C31-T1	IEC	3 x 57/1003	-	/5(10) A	-	-	1
Q23521.	CEM-C31-485-T1					$\checkmark$	-	1
Q23531.	CEM-C31-485-DS					<b>√</b>	1	-
Q23512.	CEM-C31-T1-MID	MID	x 230/400 V			-	-	1
Q23522.	CEM-C31-485-T1-MID					$\checkmark$	-	1
Q23532.	CEM-C31-485-DS-MID					<b>√</b>	1	-

# Energy metering and invoicing



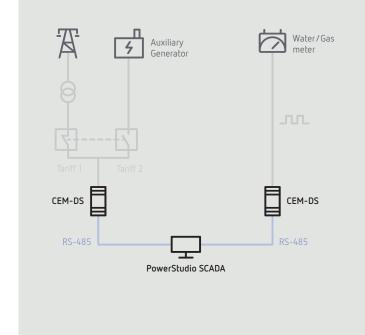
### Select the model that best suits your needs

The **CEM** three-phase meters have two versions, depending on the type of application. The option is provided to add RS-485 communications (Modbus RTU) to record energy readings and electrical variables with the PowerStudio or PowerStudio SCADA energy management software.

#### DS version

DS modules have a digital input for tariff changes. This option is used for dual-supply systems, when the installation can consume energy from the grid or from a different secondary source (back-up generator or UPS).

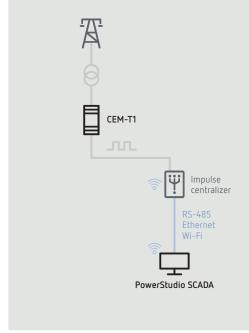
The digital input can also be used to receive pulses from other meters (water, gas, etc.).

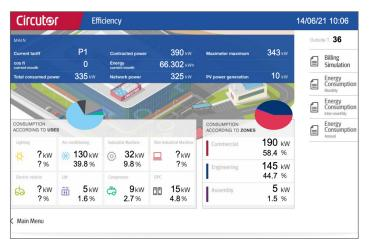


#### Version T1

The **T1** models have a programmable digital output to emit pulses proportional to the energy consumed by the meter.

The digital output is designed to connect with pulse centralizers or programmable automatons, to send the consumption data to the management software.





### Meters with power analyzers

**CEM** devices can also be used as network analyzers. They not only manage active and reactive energy, they also measure voltage, current, power, power factor and other electrical variables to check the correct operation of any installation.



### Creates automatic invoices in a simple way



Connect **CEM** meters via RS-485 communications (Modbus RTU) to the PowerStudio SCADA energy management software; to automatically generate and send simulations of electric bills, to distribute energy costs among different users, or to determine the consumption of each line or load in an installation.


Using PowerStudio SCADA, you can monitor your installation in real time, make graphs and tables to analyze consumption trends for each customer, create SCADA screens to manage each meter or contract, export the data or receive invoice simulations in your email to simplify the billing process.

#### Current transformers for any type of installation

CIRCUTOR offers a wide range of transformers for indirect current measurement CEM-C31. TD closed-core transformers are the best option for new construction installations or for those in which the service can be cut off. TQ transformers are ideal for existing installations where the power can't be cut in order to install them.







## **Applications**











Vial Sant Jordi, s/n 08232 Viladecavalls Barcelona (Spain) t. +34. 93 745 29 00 info@circutor.com