SUBJECT: SCOPE OF DOCUMENT

CONTAINS:

- 1-0 General Description
- 2-0. Input Requirements
- 3-0. Output Requirements
- 4-0. Reliability
- 5-0. Environment
- 6-0. Safety
- 7-0. Mechanical Characteristics

1-0. General Description

The purpose of the document is to specify a Single phase AC input, single output switching power supply. This specification is suitable for: **EA10731K** Series This product is AC to DC switching power transfer device, it can provide for a **24V**, **2.5A** max & **60W** max DC output with constant voltage source. This Specification defines the input, output, performance characteristics, environment, noise and safety requirement for a power supply.

2-0. Input Requirements

2-1. AC Input Voltage

Maximum Voltage: 264Vac Normal Voltage: 100~240Vac Minimum Voltage: 90Vac

2-2. AC Input Frequency

Maximum Frequency: 63Hz
Normal Frequency: 50~60Hz
Minimum Frequency: 47Hz

2-3. Input Current

2.0A (Max.) @ 100Vac/60Hz-240Vac/50Hz with full load.

2-4. Energy saving standards:

2-4-0. Designed to meet the following standard:

CoC Tier II

2-4-1. Efficiency

89.0% (avg.) at 115Vac/60Hz & 230Vac/50Hz input voltage and 25%, 50%, 75% &100% of max output current.

79% at 115Vac/60Hz & 230Vac/50Hz input voltage and 10% of max output curren

2-4-2 No Load Power Consumption.

No Load Watt < 0.15W at normal line input.

2-5. Configuration

3-wire AC input (Line, Neutral, FG)

2-6. Input Fuse

The hot line side of the input shall have a fuse, rating (3.15A/250V)

2-7. Inrush Current

60A at 110 Vac

120A at 220 Vac At cold start, maximum load.

2-8. Line Regulation

This line regulation is less than $\pm 1\%$, of rated output voltage @ full load .

2-9. Hold Up Time

8.3 mSec., @ Normal line, with full load.

2-10. Rise Time

50 mSec., @ 115V AC input, with full load.

From 10% to 90% of output voltage.

2-11. Turn-ON Time

The output voltage should rise to 90% of rated output voltage in less than **3 SEC.** from AC apply to 110Vac start up.

3-0. Output Requirements

3-1. Output Voltage and Current

Output Voltage (Vdc)	Current Min.(A)	Current Max.(A)	
+24V	0	2.5A	

(PS: Vo tolerance is +10/, -10 when it into peak condition)

3-2. Load Regulation

Voltage (Vdc)	Tolerance (%) Regulation (Vdc	
+24V	+5/, -5	22.8~25.2V

3-3. Dynamic Load Regulation

 $\pm 5\%$ excursion for 50% - 100% or 100% - 50% load change of DC output at any frequency up to 1KHz(duty 50%)

3-4. Ripple & Noise

The power supply shall not exceed the following limits on the indicated voltage for 60Hz or 50Hz ripple, Switching frequency ripple and noise and dynamic load variations measured with a 20MHz bandwidth

Output	Ripple/Noise	
+24V	1.5% max. of rated output voltage	

Input condition: for rated voltage, Output condition: for max load

Ripple / Noise: 60Hz ripple + switching ripple and noise

Ripple & Noise are measured at the end of output cable which are

added a 0.1uF ceramic capacitor and a 47uF electrolytic capacitor

3-5. Over Voltage Protection

175% Max. of rated voltage.

The output voltage shall be shutdown and auto-recover mode when OVP occurred.

3-6. Over Current Protection

110~200% output current. At 100-240Vac input,

The adapter can withstand continuous short at DC output and no damage.

It will enter into normal condition if the fault condition is removed.

3-7. Stability

2% Max. at constant load with constant input (after 30 minutes of operation).

3-8. Temperature Rise (Optional)

Less than 45 on top/bottom case at normal AC input & 80% load of DC output at environment temperature 25 .

3-9. Drop-out

Output voltage shall remain within the specified regulation range, through the absence of a line input during 1/2 cycle, at full load and normal AC line input

3-10. Voltage Isolation

The DC ground will be isolated from the AC neutral and AC line.

4-0. Reliability

4-1. MTBF (MIL-HDBK-217F)

The power supply shall be designed and produced to have a mean time between failure (MTBF) of 100,000 hours at 25 degrees C.

5-0. Environment

5-1 Temperature

a. Operating: 0 to 40b. Storage: -20 to 85

5-2 Humidity

a. Operating : 10 to 90 %b. Storage: 5 to 90 %

5-3 Altitude

From sea level to 5,000 Meters (operation) and 5,000 Meters (no operation)

6-0. Safety

6-1. Hi-Pot Test

3000Vac/4242VDC, 3mA 2Sec. between primary and secondary circuit L,N to FG 1800Vac 3mA 2Sec.

6-2. Insulation Test

500Vdc, 2 Sec. between primary and secondary circuit IR should $50 \text{ M}\Omega$.

6-3. Leakage Current

500 uA, at 240Vac/50 Hz

6-4. Safety

UL, CUL, TUV, CB, CE, FCC, CCC, BSMI, EK, PSE, RCM

6-5. EMS

Items	Specification	Reference
ESD	Contact: ± 4KV	IEC 61000-4-2
ESD	Air: ± 8KV	
RS	Frequency: 1KHz Field Strength: 3V/M	IEC 61000-4-3
EFT	1.0 KV on input AC power ports.	IEC 61000-4-4
SURGE	Line to Line: ± 1KV (peak)	IEC 61000-4-5
	Line to F.G: ±2KV (peak)	EC 01000-4-3

6-6. EMI

Comply with Standards	
CISPR 32, EN 55032 Class B	
FCC (PART 15 CLASS B)	

7-0. Mechanical Characteristics

7-1. Physical Size: 105.5mm (L) * 46mm (W) * 28mm (H)

7-2. Enclosure material: 94V-0 minimum

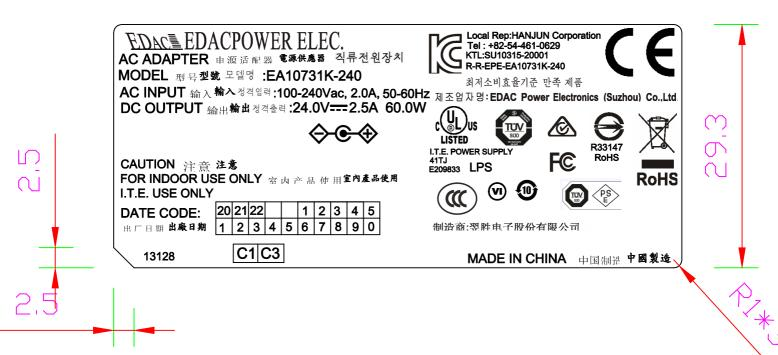
7-3. Output Cable (Reference): UL2468 #18

7-4. Vibration Test

The vibration frequencies are set at 20Hz, with total amplitude of 1.5mm Along the 3 directions namely X-Y-Z. The each direction should be vibrated for 60 minutes, after testing no abnormal electrical or mechanical should occur.

7-5. Drop Test (Referencing to CSA C22.2 No.950/UL1950/UL1310/EN62368) Products shall be dropped from a height of 1000 mm onto a horizontal surface consists of hardwood at 13mm thick, mounted on two layers of plywood each 19mm to 20mm thick, all supported on a concrete or equivalent non-resilient floor. Upon conclusion of test, the equipment cannot into hazardous moving parts and hazardous voltage circuits need be operational, and need meet Hi-Pot specification requirement..

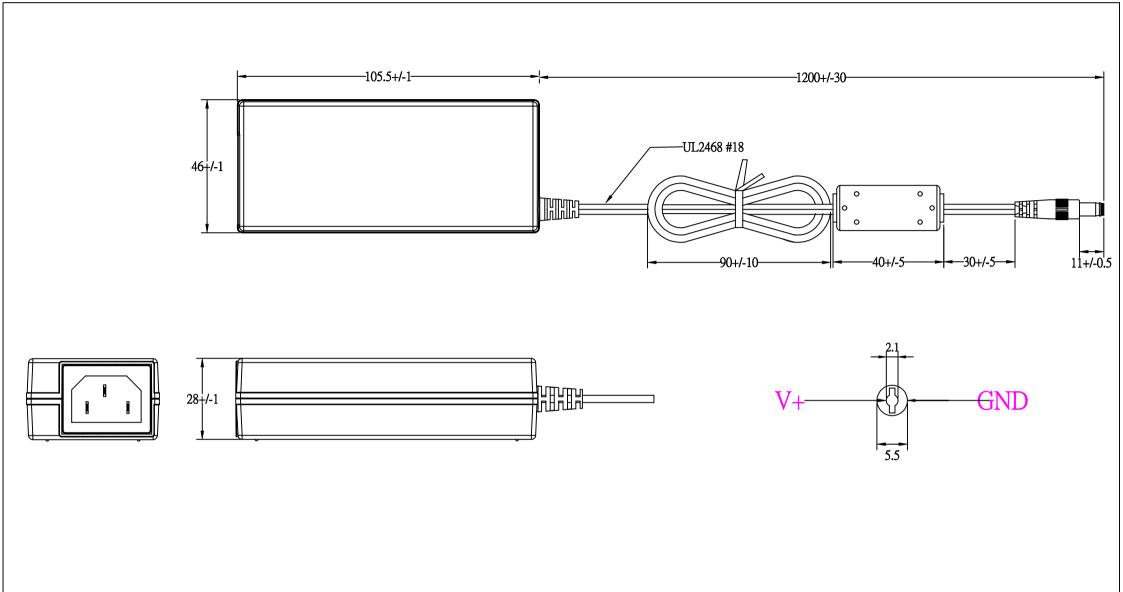
7-6. Net Weight (Reference): 300 g

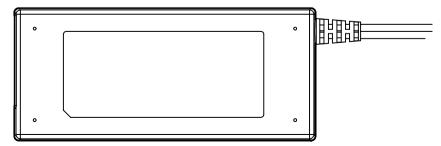


EDAC P/N.: 3128

Background: Black color Character: Silver color

Unit: mm





EDAC POWER ELEC.				APPROVED
MODEL	EA10731K(T01)	UNIT	mm	DESIGNED
color	BLACK	SCALE		CHECK
cus.		DATE	2020-05-15	DRAWING L.J.YU