

SSR - PANEL MOUNT THREE PHASE

C.MC.DEF.00889.EN

CROUZET SOLID STATE RELAYS - PANEL MOUNT PRODUCTS have been developed to offer all the advantages of electronic switching technology. The 84.4 mm industrial housing is quick to install. The product is compact and reliable. Please refer to the data sheet available on **www.crouzet.com**

AC OUTPUT





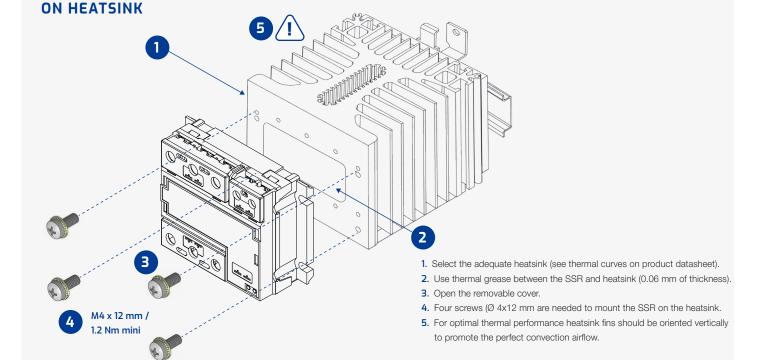
Panel mount - AC Output Multichannel

- GN3 for frequent start/stop operation of 3-Phase motors or heaters
- GN0 for start, stop & reverse, all-in-one product
- 25A and 50A versions available
- Built-in overvoltage protection
- IP20 touch-safe housing
- · cRUus, CE and UKCA Recognized

PART NUMBER NOMENCLATURE

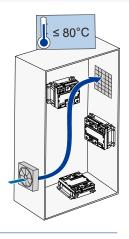
	Series			Overvoltage Protection	Switching Type	Output Voltage		Series	Output Current	Control Voltage	Overvoltage Protection	Switching Type	Output Voltage
	GN3	25	D	5	R	Н		GNO	25	D	5	R	L
GN3	GN3: GN3 Series	25 : 25A 50 : 50A	A : 24-255 V≂ D : 4-32 V—	S: Yes	R. Instanta- neous Z. Zero Cross	H : 24-510 V∼	GN0	GNO: Three Phase Reverse	25 : 25A 50 : 50A	D: 12-30 V	S: Yes	R: Special Zero Cross	L: 24-510 V∧

MOUNTING INSTRUCTIONS



MOUNTING ON PANEL

- Before mounting the SSR, locate the panel section. The surface must provide adequate heat sinking capability - preferably aluminum, uncoated, flat and clean.
- 2. Recommended to use thermal grease between the SSR and the panel.
- SSR mounting slots have a diameter of 5.3 mm.Please use four screws to mount on the panel.
- Be sure to tighten the screws until they contact the baseplate before applying full torque (1.5 Nm).



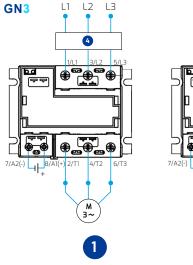
warning: The user should protect heat sensitive materials as well as people against any contact with the heatsink. For correct cooling, the SSR needs air convection. Less air convection produces an abnormal heating. In the event there is no space between two SSRs, reduce the load current. Forced cooling (ex. fan inside the cabinet) significantly improves the thermal performance. Heatsink temperature should never exceed 90 °C.



SSR - PANEL MOUNT THREE PHASE

C.MC.DEF.00889.EN

WIRING DIAGRAMS



- 7/A2(-) | B/A1(+) 2/T1 4/T2 6/T3

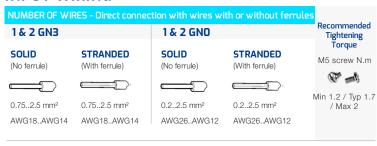
- 1. Wiring to control a 3-phase motor
- 2. Wiring to control heaters connected in star
- 3. Wiring to control heaters connected in delta
- 4. Protection Equipment

CONNECTION

OUTPUT WIRING

NUMBER OF WI					
1		2	Recommended Tightening		
SOLID	STRANDED	SOLID	STRANDED	Torque	
(No ferrule)	(With ferrule)	(No ferrule)	(With ferrule)	M5 screw N.m	
1.510 mm ²	1.56 mm ²	1.510 mm²	1.56 mm ²	Min 2 / Typ 2.4 / Max 3	
AWG16AWG8	AWG16AWG10	AWG16AWG8	AWG16AWG10		

INPUT WIRING



SCREWDRIVER TYPE: POZIDRIV 2

RECOMMENDED ACCESSORIES

TYPE		DESCRIPTION	P/N	
	Heatsinks For Panel Mount	0.9 °C/W Thermal Resistance	26532752N	
	Versions	1.2 °C/W Thermal Resistance	26532754N	
	DIN-Rail Adapter	For DIN Rail	26532765N	
17L1	ID Tag For Panel Mount Versions	Label for SSR Identification	26532004	
9 8	Screws Heatsink Mounting	Screw Mounting Kit	26532002	
	Thermal Grease Heatsink Mounting	Thermal Grease	26532003	

IMPORTANT CONSIDERATIONS

Electrical equipment should be installed, operated, serviced and maintained only by qualified personnel. No responsibility is assumed by Crouzet for any consequences arising out of use of this manual. Be sure to use input and output voltage within operating ranges.

WARNING: The product's side panels may be hot, allow the product to cool before touching. Please follow mounting instructions. Failure to follow these instructions can result in serious injury or equipment damage.

WARNING

RISK OF MATERIAL DAMAGE AND HOT ENCLOSURE

- Confirm that the product power supply voltage and its tolerances are compatible with those of the electrical network.
- The product's side panels may be hot, allow the product to cool before touching.
- Follow proper mounting instructions including torque values.
- Do not allow liquids or foreign objects to enter this product.



HAZARD OF ELECTRIC SHOCK, EXPLOSION OR ARC FLASH

Turn off power supply before working on this equipment.
Failure to follow these instructions can result in death, serious injury or equipment damage.