

E-BOX M12, 1 illuminated pushbutton FLEXLAB, frontring metallic silver, 1 NO



fields of application

- > Measurement-control-regulation
- > Mechanical and system engineering
- > Construction machinery
- > Industrial robots
- > Model construction
- Home technology

special features

- > Compact dimensions: 109 x 40 x 27 mm
- Various actuator-indicator combinations from the RAFIX 22 FS+ control unit series
- With yellow upper part of housing for combinations with emergency stop actuator
- With gray upper part of housing for pushbutton combinations
- Mounting with time-saving single-hole screw mounting technology, particularly suitable for aluminum profile rails or alternatively direct mounting with M4 screws
- > Connection with M12 plug: "Plug and Play



description

The E-Box M12 is a ready-to-connect, completely equipped housing including actuator and switching elements. Thus, for example, emergency stop, on/off and up/down functions, also with additional status displays, can be implemented with the very compact dimensions of the E-Box. The assembly: Screw on the clip, put on the box, connect the plug, check and ready. The E-Box M12 can be used wherever individual command device units are required at decentralized locations. Typically, for example, for emergency stop applications along a production facility or at the safety fence. The dimensions of the E-Box M12 are based on the edge dimensions of a 40 mm profile rail and the mounting concept is also designed for this.

technical data

> general		
Actuator position 1	FLEXLAB illuminated pushbutton	direct links
Color	light gray	> RAFI eCatalog
Collar color	dark gray	
Front ring color	metallic silver	
Luminous element color	white	
Collar shape	round	
Operating temperature, min.	-25 °C	
Operating temperature, max.	70 °C	
Storage temperature, min.	-40 °C	
Storage temperature, max.	80 °C	
illuminated	Yes	
Luminous elements	LED	
Packaging	Box	

The information in this data sheet only contains general descriptions and / or performance features, which may not apply precisely as described to the respective application, and which my change due to further product enhancements. The technical data, illustrations and other information about our products are the mere results of individual technical testing. These descriptions and other product features are only binding if they expressly agreed upon at the time of the conclusion of a binding contract. In all other cases, we reserve the right to make technical changes as well as changes of availability. Pictures and other graphic illustrations are approximations only. All product names may be trademarks or brand names of the RAFI Group or any other sub-supplier of RAFI. The use of such by any third parties for their own purposes may infringe the rights of the respective entity holding those rights. **date**: Feb 28, 2024 **page**: 1/4

RAFI GmbH & Co. KG

technical data sheet

1.22.392.000/2000



	Deckering unit	1
	Packaging unit	1 pcs.
	net weight	96.9 g
	Operating life electrical	1.000.000 (10mA / 24V DC) cycles
	B10 electrical	1.300.000 (10mA / 24V DC) cycles
	Degree of protection, front side, according to DIN EN 60529	IP65
	Degree of protection, rear side, according to DIN EN 60529	IP65
	Protection class	II
	MOQ order	1 pcs.
	RoHS compliant	Yes
	REACH compliant	Yes
>	mounting diameters	
	Outside dimension, length	123.2 mm
	Outside dimension, width	40 mm
	Outside dimension, height	35.6 mm
>	mechanical data	
	Contact function	1 NO
	Contact material	Gold
	Fixing	Assembly clip
	Terminal on the rear	M12 4-pin A-coded
	PIN 1	LED +
	PIN 2	GND
	PIN 3	Normally open contact 1
	PIN 4	Normally open contact 1
>	electrical data	
	Operating voltage of the luminous	24 V
	element, max.	
	Rated voltage, min.	5 V
	Rated voltage, max.	35 V
	Voltage type	AC / DC
	Rated operating voltage	5-35 V
	Rated current, min.	0.001 A
	Rated current, max.	0.1 A
	Rated power, max.	0.25 W
	Power loss	0.15 W

RAFI GmbH & Co. KG

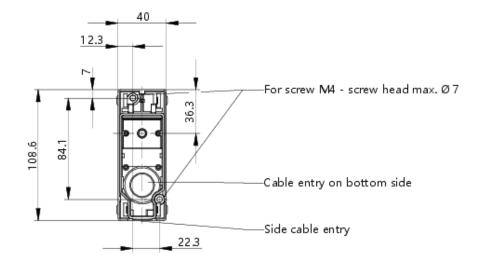
technical data sheet



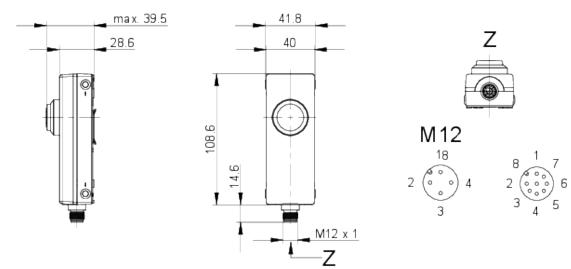


drawings

Dimensioned drawing



System drawing



The information in this data sheet only contains general descriptions and / or performance features, which may not apply precisely as described to the respective application, and which my change due to further product enhancements. The technical data, illustrations and other information about our products are the mere results of individual technical testing. These descriptions and other product features are only binding if they expressly agreed upon at the time of the conclusion of a binding contract. In all other cases, we reserve the right to make technical changes as well as changes of availability. Pictures and other graphic illustrations are approximations only. All product names may be trademarks or brand names of the RAFI Group or any other sub-supplier of RAFI. The use of such by any third parties for their own purposes may infringe the rights of the respective entity holding those rights. **date**: Feb 28, 2024 **page**: 3/4

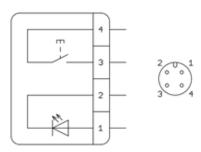
RAFI GmbH & Co. KG

technical data sheet





Schematic diagram



The information in this data sheet only contains general descriptions and / or performance features, which may not apply precisely as described to the respective application, and which my change due to further product enhancements. The technical data, illustrations and other information about our products are the mere results of individual technical testing. These descriptions and other product features are only binding if they expressly agreed upon at the time of the conclusion of a binding contract. In all other cases, we reserve the right to make technical changes as well as changes of availability. Pictures and other graphic illustrations are approximations only. All product names may be trademarks or brand names of the RAFI Group or any other sub-supplier of RAFI. The use of such by any third parties for their own purposes may infringe the rights of the respective entity holding those rights. **date**: Feb 28, 2024 **page**: 4/4

RAFI GmbH & Co. KG