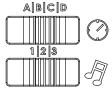


# **SETTINGS**

 $\mathbb{V}_{\mathbb{O}}$ 







VOLUME







Off

PIR Motion



















AUDIO (SOUND)

Hawk (Predator)

Gull (Distressed)

Starling (Distressed)

### **AREA COVERAGE**



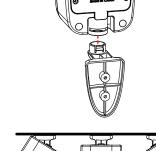
Your Pest-Stop repeller will cover an approximate linear distance of 15m (50ft), in a 60° arc.

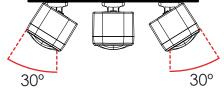
However, remember that the audio sound will be blocked by obstacles such as trees, bushes or garden sheds.

#### **OUTDOOR USE**

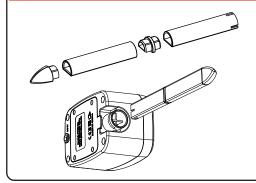
- Your Pest-Stop repeller is designed for outdoor use
- There is a rubber seal to stop water entering the battery compartment
- This means that your Pest-Stop repeller can be used outdoors
- However, to maximise life, we recommend installing in a sheltered location
- The optional power kit MUST only be plugged into a covered power socket

# WALL MOUNTING





# **GROUND MOUNTING**



#### **RESULTS - FAQs**

Your Pest-Stop repeller should start to achieve results within 2-4 weeks of continuous use. If you are not experiencing the desired effects, consider...



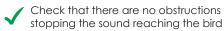


setting to another





Try changing the (?) setting to another

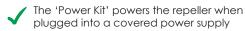


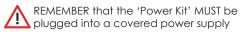
Try repositioning the Pest-Stop repeller in a new location

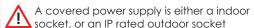
Whilst most birds will learn to avoid the area where the uncomfortable sound can be heard, unfortunately there is always the possibility that individual birds won't be effected by the sounds.

#### **OPTIONAL POWER KIT**

Your Pest-Stop repeller is designed to work with batteries. This means that it can be positioned in any location without an electrical source. However, an optional 'Power Kit' (PS-UPK) is also available.







Sterling House Grimbald Crag Close Knaresborouah North Yorkshire HG5 8PJ UK

T +44 (0)800 652 5521 F +44 (0)1423 863 497



www.pest-stop.co.uk